# BOCCHI FOR EVERY SHADE OF YOU



KITCHEN



**BATHROOM** 

PRICE LIST





# OF CONTENTS CONTENTS TABLE (



BOCCHI
TECHNOLOGY &
COLORS



12 FIRECLAY APRON-FRONT KITCHEN SINKS



28 FIRECLAY DUAL-MOUNT KITCHEN SINKS



42 GRANITE APRON-FRONT KITCHEN SINKS



46 GRANITE DUAL-MOUNT KITCHEN SINKS



58 KITCHEN FAUCETS



64 KITCHEN FAUCET ACCESSORIES



66 WORKSTATION & SINK ACCESSORIES



78 BATHROOM COLLECTIONS



120 BATHROOM COMFORT & CARE ACCESSORIES



124 DISPLAY UNITS & WARRANTY INFO



132 INDEX SEARCH



With over 70 years of experience, BOCCHI is a leading brand in the kitchen and bathroom products industry. Since our establishment in 1950, the values of BOCCHI have never changed: creative and innovative excellence at every level, as well as care for people and for the environment.

Our mission has always been to offer our partners innovative, high-quality and creative solutions in products and services to provide a unique and valued experience.

Today, BOCCHI harmoniously brings together tradition and design, and proudly stands for quality, durability and care.

Using sustainable processes and practices, we make it our priority to care for the environment through every step of production. Our products are built on tradition, designed for your busy life, and with the utmost care for tomorrow.





## **BATHROOM COLORS**

### **KITCHEN COLORS**



White (001)



Matte Black Fireclay (004)



Matte Gray Fireclay (006)



Orange Fireclay (012)



Matte Ice Blue Fireclay (029)



Platinum Fireclay (401)



Matte White (002)



Black Fireclay (005)



Sapphire Blue Fireclay (010)



Biscuit Fireclay (014)



Matte Mint Green Fireclay (033)



Matte Gold Fireclay (403)



White Fireclay (001)



Matte Black Fireclay (004)



Matte Gray Fireclay (006)



Biscuit Fireclay (014)



Matte Brown Fireclay (025)



Matte Black Granite (504)



Concrete Gray Granite (506)



Matte White Fireclay (002)



Black Fireclay (005)



Sapphire Blue Fireclay (010)



Matte Dark Gray Fireclay (020)



Metallic Black Granite (505)



Milk White Granite (507)



# **SUPER SMOOTH SURFACE**

Super Smooth Surface technology has been developed to minimize lime remains, undesirable dirt and bacteria on ceramic surfaces and make cleaning easier. This technology is the result of many years of research.

Super Smooth Surface is 19 times smoother and has less roughness than regularly glazed surfaces.

Test results show that super smooth technology provides a surface that has a higher quality than regular porcelain surfaces. Therefore, the Super Smooth Surface requires much less water to clean and is more hygienic.

#### 19X SMOOTHER, 19X EASIER



# **CLEAN+ TECHNOLOGY**

Another innovative enhancement from BOCCHI is the Clean+ Technology. This technology helps you keep your kitchen sink always brilliant, clean, shiny and new.

Clean+ Technology decreases roughness so the contact angle of the ceramic surface can create a hydrophobic effect, which helps to prevent lime remains and undesirable dirt build up.

A smooth wipe and a mild cleaning would be sufficient to maintain the spark of your kitchen.



# FIRECLAY APRON FRONT SINKS



**BOCCHI Clean+** Easier to clean & stays clean longer



Food-Safe Absulately safe for food and safe for you



**Heat Proof** Extreme heat from pots and pans or almost anything



**Super Smooth Surface** 19 Times smoother than ordinary fireclay surface



**Stain Resistant** Food/drink stains cannot stick



**UV-Protected** Won't fade or discolor



**Anti-Splash** Protect your cabinets



**Impact-Resistant** Extremely durable and stratch resistant



**Sloping Drains** Easy flow of water for easy cleaning



**Deep Basins** No more twisting and turning pans to fit



**Sound Dampening** Reduces noise and echoing





# **ULTRA SLIM**

## **ADERCI**

Aderci combines the strength of metal with the warmth of fireclay by adding aluminum to the classic fireclay composition to create walls half the thickness of typical fireclay.

Organically made, Aderci uses a complex blend of natural materials to achieve its sophisticated ultra-slim look...



#### **Included Accessories**



SS Sink Rack 2300 2015



SS Sink Strainer 2330 0001

#### Optional Accessories (Sold Separately)



SS Sink Rack 2300 2015



SS Sink Strainer 2330 0001



Expandable Colander 2310 0006



Drain Cover 1220 XXX (Available in 9 Colors)

 Sinks are reversible and fully glazed on all four sides



1481-XXX-0120 Apron-Front Single Bowl 30" x 18" x 10" 44 lbs min. 33" wide base cabinet for apron sinks required

	1481-001-0120 white	\$1,201 USD
	1481-014-0120 biscuit	\$1,322 USD
	1481-002-0120 matte white	\$1,502 USD
	1481-004-0120 matte black	\$1,502 USD
	1481-005-0120 black	\$1,502 USD
	1481-006-0120 matte gray	\$1,502 USD
	1481-010-0120 sapphire blue	\$1,502 USD
	1481-020-0120 matte dark gray	\$1,502 USD
	1481-025-0120 matte brown	\$1,502 USD

# CLASSIC FARMHOUSE

# **CLASSICO**

Traditional farmhouse styling gives the large deep basins, and softly rounded edges that makes apronfronts beloved...

The classics are classics for a reason.



#### **Included Accessories**



SS Sink Rack 2300 20XX



SS Sink Strainer 2330 0001

#### **Optional Accessories (Sold Separately)**



SS Sink Rack 2300 20XX



SS Sink Strainer 2330 0001



Expandable Colander 2310 0006



Drain Cover 1220 XXX (Available in 9 Colors)

1139-001-0120 white

 Sinks are reversible and fully glazed on all four sides

\$831 USD



1139-XXX-0120
Apron-Front Double Bowl
33" x 18" x 10" 92.46 lbs
min. 36" wide base cabinet for apron sinks required

	1107 001 0120 111110	Q001 00D
	1139-014-0120 biscuit	\$914 USD
	1139-002-0120 matte white	\$1,038 USD
	1139-004-0120 matte black	\$1,038 USD
	1139-005-0120 black	\$1,038 USD
	1139-006-0120 matte gray	\$1,038 USD
	1139-010-0120 sapphire blue	\$1,038 USD
	1139-020-0120 matte dark gray	\$1,038 USD
	1139-025-0120 matte brown	\$1,038 USD



1138-XXX-0120 Apron-Front Single Bowl 30" x 18" x 10" 76.81 lbs min. 33" wide base cabinet for apron sinks required

1138-001-0120 white	\$650 USD
1138-014-0120 biscuit	\$715 USD
1138-002-0120 matte white	\$813 USD
1138-004-0120 matte black	\$813 USD
1138-005-0120 black	\$813 USD
1138-006-0120 matte gray	\$813 USD
1138-010-0120 sapphire blue	\$813 USD
1138-020-0120 matte dark gray	\$813 USD
1138-025-0120 matte brown	\$813 USD



1137-XXX-0120 Apron-Front Single Bowl 24" x 18" x 10" 65.92 lbs min. 27" wide base cabinet for apron sinks required

1137-001-0120 white	\$554 USD
1137-014-0120 biscuit	\$609 USD
1137-002-0120 matte white	\$692 USD
1137-004-0120 matte black	\$692 USD
1137-005-0120 black	\$692 USD
1137-006-0120 matte gray	\$692 USD
1137-010-0120 sapphire blue	\$692 USD
1137-020-0120 matte dark gray	\$692 USD
1137-025-0120 matte brown	\$692 USD



1136-XXX-0120 Apron-Front Single Bowl 20" x 18" x 10" 55.91 lbs min. 23" wide base cabinet for apron sinks required

	1136-001-0120 white		\$632	USD
	1136-014-0120 biscuit	t	\$695	USD
	1136-002-0120 matte	white	\$790	USD
	1136-004-0120 matte	black	\$790	USD
	1136-005-0120 black		\$790	USD
	1136-006-0120 matte	gray	\$790	USD
	1136-010-0120 sapph	ire blue	\$790	USD
	1136-020-0120 matte	dark gray	\$790	USD
	1136-025-0120 matte	brown	\$790	USD

# MODERN FARMHOUSE

# **CONTEMPO**

Updated farmhouse sinks for today's kitchens. Featuring a straighter, sharper edge to the apron-front, these sinks are perfect for both traditional and contemporary spaces.



#### **Included Accessories**





SS Sink Strainer 2330 0001

#### Optional Accessories (Sold Separately)



SS Sink Rack 2300 20XX



SS Sink Strainer 2330 0001

BG GM MW MB

 Sinks are reversible and fully glazed on all four sides



Drain Cover 1220 XXX (Available in 9 Colors)



1350-XXX-0120
Apron-Front Double Bowl
36" x 19" x 10" 104.06 lbs
min. 39" wide base cabinet for apron sinks required

1350-001-0120 white \$1,322 USD 1350-014-0120 biscuit \$1,454 USD 1350-002-0120 matte white \$1,652 USD 1350-004-0120 matte black \$1,652 USD 1350-005-0120 black \$1,652 USD 1350-006-0120 matte gray \$1,652 USD 1350-010-0120 sapphire blue \$1,652 USD 1350-020-0120 matte dark gray \$1,652 USD 1350-025-0120 matte brown \$1,652 USD



Apron-Front Single Bowl 36" x 19" x 10" 99.65 lbs min. 39" wide base cabinet for apron sinks required



1352-XXX-0120 Apron-Front Single Bowl 33" x 19" x 10" 99.10 lbs min. 36" wide base cabinet for apron sinks required



1346-XXX-0120 Apron-Front Single Bowl 30" x 19" x 10" 96.69 lbs min. 33" wide base cabinet for apron sinks required



1356-XXX-0120 Apron-Front Single Bowl 27" x 19" x 10" 77.74 lbs min. 30" wide base cabinet for apron sinks required

1354-001-0120 white	\$1,201 USD
1354-014-0120 biscuit	\$1,322 USD
1354-002-0120 matte white	\$1,502 USD
1354-004-0120 matte black	\$1,502 USD
1354-005-0120 black	\$1,502 USD
1354-006-0120 matte gray	\$1,502 USD
1354-010-0120 sapphire blue	\$1,502 USD
1354-020-0120 matte dark gray	\$1,502 USD
1354-025-0120 matte brown	\$1,502 USD

1352-001-0120 white	\$781 USD
1352-014-0120 biscuit	\$859 USD
1352-002-0120 matte white	\$976 USD
1352-004-0120 matte black	\$976 USD
1352-005-0120 black	\$976 USD
1352-006-0120 matte gray	\$976 USD
1352-010-0120 sapphire blue	\$976 USD
1352-020-0120 matte dark gray	\$976 USD
1352-025-0120 matte brown	\$976 USD

	1346-001-0120 white	\$650 USD
	1346-014-0120 biscuit	\$715 USD
	1346-002-0120 matte white	\$813 USD
	1346-004-0120 matte black	\$813 USD
	1346-005-0120 black	\$813 USD
	1346-006-0120 matte gray	\$813 USD
	1346-010-0120 sapphire blue	\$813 USD
	1346-020-0120 matte dark gray	\$813 USD
	1346-025-0120 matte brown	\$813 USD

1356-001-0120 white	\$710 USD
1356-014-0120 biscuit	\$781 USD
1356-002-0120 matte white	\$888 USD
1356-004-0120 matte black	\$888 USD
1356-005-0120 black	\$888 USD
1356-006-0120 matte gray	\$888 USD
1356-010-0120 sapphire blue	\$888 USD
1356-020-0120 matte dark gray	\$888 USD
1356-025-0120 matte brown	\$888 USD

# INTEGRATED WORKSTATION

# CONTEMPO STEP-RIM

Integrated workstation sinks that simplify your life and bring added function to the classic elegance of an apron-front sink.



• Sinks are reversible and fully glazed on all four sides; 1505 and 1344 feature an asymmetrical drain that may be left or right set as preferred.

#### **Included Accessories**



SS Sink Rack 2300 20XX



Wooden Cutting Board 2320 0001



Colander w/ Wooden Handles 2310 0003

#### Optional Accessories (Sold Separately)



SS Sink Rack 2300 20XX



Colander Tray 2310 0005



Expandable Colander 2310 0006



Prep Board w/ Knife Slots And Colanders 2320 0009



SS Sink Strainer 2330 0001



Roller Mat 2350 0001



SS Sink Strainer 2330 0001



Drain Cover 1220 XXX (Available in 9 Colors)



Prep Board w/ 3 Round Bowls 2320 0011



Prep Board w/3 Rectangular Bowls 2320 0013



Prep Board Includes Large Mixing Bowl and Large Colander 2320 0015



1348-XXX-0120
Apron-Front Double Bowl
36" x 19" x 10" 118.34 lbs
min. 39" wide base cabinet for apron sinks required

Includes cutting board, colander, roller mat, grid & strainer





1505-XXX-0120 Apron-Front Single Bowl

36" x 19" x 10" 115.34 lbs min. 39" wide base cabinet for apron sinks required Includes cutting board, colander, roller mat, grid & strainer



1504-XXX-0120 Apron-Front Single Bowl

 $33\mbox{"}\ x\ 19\mbox{"}\ x\ 10\mbox{"}\ 112.34\ lbs$  min. 36" wide base cabinet for apron sinks required Includes cutting board, colander, roller mat, grid & strainer



1344-XXX-0120

Apron-Front Single Bowl 30" x 19" x 10" 109.97 lbs min. 33" wide base cabinet for apron sinks required

Includes cutting board, colander, roller mat, grid & strainer



1628-XXX-0120

Apron-Front Single Bowl

27" x 19" x 10" 71.00 lbs min. 30" wide base cabinet for apron sinks required Includes cutting board, colander, roller mat and strainer

1505-001-0120 white	\$1,201 USD
1505-014-0120 biscuit	\$1,322 USD
1505-002-0120 matte white	\$1,502 USD
1505-004-0120 matte black	\$1,502 USD
1505-005-0120 black	\$1,502 USD
1505-006-0120 matte gray	\$1,502 USD
1505-010-0120 sapphire blue	\$1,502 USD
1505-020-0120 matte dark gray	\$1,502 USD
1505-025-0120 matte brown	\$1,502 USD

1504-001-0120 white	\$1,082 USD
1504-014-0120 biscuit	\$1,190 USD
1504-002-0120 matte white	\$1,352 USD
1504-004-0120 matte black	\$1,352 USD
1504-005-0120 black	\$1,352 USD
1504-006-0120 matte gray	\$1,352 USD
1504-010-0120 sapphire blue	\$1,352 USD
1504-020-0120 matte dark gray	\$1,352 USD
1504-025-0120 matte brown	\$1,352 USD

1344-001-0120 white	\$961	USD
1344-014-0120 biscuit	\$1,058	USD
1344-002-0120 matte white	\$1,202	USD
1344-004-0120 matte black	\$1,202	USD
1344-005-0120 black	\$1,202	USD
1344-006-0120 matte gray	\$1,202	USD
1344-010-0120 sapphire blue	\$1,202	USD
1344-020-0120 matte dark gray	\$1,202	USD
1344-025-0120 matte brown	\$1,202	USD

1628-001-0120 white	\$850 USD
1628-014-0120 biscuit	\$935 USD
1628-002-0120 matte white	\$1,063 USD
1628-004-0120 matte black	\$1,063 USD
1628-005-0120 black	\$1,063 USD
1628-006-0120 matte gray	\$1,063 USD
1628-010-0120 sapphire blue	\$1,063 USD
1628-020-0120 matte dark gray	\$1,063 USD
1628-025-0120 matte brown	\$1,063 USD

# RETROFITS MADE EASY WITH SMART-FIT®

## **NUOVA**

Retrofits are made easy with these unique apron-fronts. A shorter 8 inch face allows them to be used with standard base cabinets before dropping back to a deeper 10 inches. Drop-in installation recommended to accomodate the faucet deck.



#### **Included Accessories**



SS Sink Rack 2300 20XX



SS Sink Strainer 2330 0001

#### Optional Accessories (Sold Separately)



SS Sink Rack 2300 20XX





2330 0001 BG GM MW MB



Wooden Cutting Board 2320 0004



Roller Mat 2350 0005



Colander w/ Wooden Handles 2310 0008



Drain Cover 1220 XXX (Available in 9 Colors)

 Nuova sinks are pre-drilled for a 3-hole faucet setting; single hole faucets will require a deck plate.

\$926 USD



\*drop-in recommended \*for easy retrofit

1500-XXX-0127 Apron-Front Single Bowl 34" x 24" x 10" (face= 8") 76.89 lbs min. 36" wide base cabinet required fits standard style base cabinets/apron-front style not required 1500-001-0127 white \$741 USD 1500-014-0127 biscuit \$815 USD 1500-002-0127 matte white \$926 USD 1500-004-0127 matte black \$926 USD 1500-005-0127 black \$926 USD 1500-006-0127 matte gray \$926 USD 1500-010-0127 sapphire blue \$926 USD 1500-020-0127 matte dark gray \$926 USD

1500-025-0127 matte brown



\*drop-in recommended
\*for easy retrofit
Apron-Front Double Bowl
34" x 24" x 10" (face= 8") 85.87 lbs
min. 36" wide base cabinet required
fits standard style base cabinets/apron-front style not required

1501-001-0127 white	\$926 USD
1501-014-0127 biscuit	\$1,019 USD
1501-002-0127 matte white	\$1,158 USD
1501-004-0127 matte black	\$1,158 USD
1501-005-0127 black	\$1,158 USD
1501-006-0127 matte gray	\$1,158 USD
1501-010-0127 sapphire blue	\$1,158 USD
1501-020-0127 matte dark gray	\$1,158 USD
1501-025-0127 matte brown	\$1,158 USD



# RETROFITS MADE EASY WITH SMART-FIT®

# **NUOVA PRO**

Featuring short-faces and SMART-FIT technology, Nuova Pros fit on standard base cabinets and hide marks from rough cuts. Choose an undermount, semi-reveal undermount (for use with accessories), or a drop-in installation.



#### **Included Accessories**





#### Optional Accessories (Sold Separately)



SS Sink Rack 2300 20XX



SS Sink Strainer 2330 0001



1551-XXX-0120



Wooden Cutting Board 2320 0004



Roller Mat 2350 0005



Colander w/ Wooden Handles 2310 0008



Drain Cover 1220 XXX (Available in 9 Colors)

 Nuova Pro sinks allow for undermount or drop-in installation; use semi-reveal ledge for undermount installations when using accessories.



\*choose undermount or drop-in \*for easy retrofit

Apron-Front Single Bowl
34" x 24" x 10" (face=6.65") 68.86 lbs
min. 36" wide base cabinet required
fits standard style base cabinets/apron-front style not required

	1551-001-0120 white	\$/21 USD
	1551-014-0120 biscuit	\$794 USD
	1551-002-0120 matte white	\$902 USD
	1551-004-0120 matte black	\$902 USD
	1551-005-0120 black	\$902 USD
	1551-006-0120 matte gray	\$902 USD
	1551-010-0120 sapphire blue	\$902 USD
	1551-020-0120 matte dark gray	\$902 USD
	1551-025-0120 matte brown	\$902 USD



# ITALIAN FARMHOUSE

# **VIGNETO**

Influenced by the Italian countryside, this sophisticated apron-front features a decorative grapevine pattern for a touch of elegant style.



#### **Included Accessories**



#### **Optional Accessories (Sold Separately)**



SS Sink Rack 2300 2004





SS Sink Strainer 2330 0001

Drain Cover 1220 XXX (Available in 9 Colors) sides but grapevine detail is on front side only

·Sinks are fully glazed on all four



1353-XXX-0120 Apron-Front Single Bowl 33" x 19" x 10" 99.10 lbs min. 36" wide base cabinet for apron sinks required

1353-001-0120 white \$1,142 USD 1353-014-0120 biscuit \$1,256 USD 1353-002-0120 matte white \$1,427 USD 1353-004-0120 matte black \$1,427 USD 1353-005-0120 black \$1,427 USD 1353-006-0120 matte gray \$1,427 USD 1353-010-0120 sapphire blue \$1,427 USD 1353-020-0120 matte dark gray \$1,427 USD 1353-025-0120 matte brown \$1,427 USD



# FIRECLAY

# DUAL-MOUNT KITCHEN & BAR SINKS



BOCCHI Clean+ Easier to clean & stays clean longer



Food-Safe
Absulately safe for food and safe for you



Heat Proof
Extreme heat from
pots and pans or
almost anything



**Super Smooth Surface** 19 Times smoother than ordinary fireclay surface



Stain Resistant Food/drink stains cannot stick



**UV-Protected**Won't fade or discolor



**Anti-Splash** Protect your cabinets



Impact-Resistant
Extremely durable and
stratch resistant



Sloping Drains
Easy flow of water
for easy cleaning



**Deep Basins**No more twisting and turning pans to fit



Sound Dampening
Reduces noise
and echoing



# WORKSTATION DUAL-MOUNT

# **SOTTO STEP-RIM**

Deep basin workstation sinks with a built-in step-rim for easy undermount installation.

Fully glazed lip allows for drop-in option.



• Integrated workstation ledge for easy installation; fully glazed lip for drop-in option. Fully reversible so you choose your drain placement

#### **Included Accessories**



SS Sink Rack 2300 20XX



Wooden Cutting Board 2320 0006



Colander w/ Wooden Handles 2310 0007



SS Sink Strainer 2330 0001



Roller Mat 2350 0004

#### Optional Accessories (Sold Separately)



Prep Board w/ Knife Slots And Colanders 2320 0008



Expandable Colander 2310 0006



SS Sink Rack 2300 20XX



Drain Cover 1220 XXX (Available in 9 Colors)



Prep Board w/ 3 Round Bowls 2320 0010



Prep Board w/3 Rectangular Bowls 2320 0012



Prep Board Includes Large Mixing Bowl and Large Colander 2320 0014



SS Sink Strainer 2330 0001 BG GB MW MB



1693-XXX-0120
Dual-Mount Single Bowl
34"x19"x10" 70 lbs
min. 36" wide base cabinet required

	1693-001-0120	white	\$825	USD
	1693-014-0120	biscuit	\$908	USD
	1693-002-0120	matte white	\$1,032	USD
	1693-004-0120	matte black	\$1,032	USD
	1693-005-0120	black	\$1,032	USD
	1693-006-0120	matte gray	\$1,032	USD
	1693-010-0120	sapphire blue	\$1,032	USD
	1693-020-0120	matte dark gray	\$1,032	USD
	1693-025-0120	matte brown	\$1,032	USD



1694-XXX-0120 60/40 Dual-Mount Double Bowl

34"x19"x10" 77 lbs min. 36" wide base cabinet required

1694-001-0120 white	\$895	USD
1694-014-0120 biscuit	\$985	USD
1694-002-0120 matte white	\$1,119	USD
1694-004-0120 matte black	\$1,119	USD
1694-005-0120 black	\$1,119	USD
1694-006-0120 matte gray	\$1,119	USD
1694-010-0120 sapphire blue	\$1,119	USD
1694-020-0120 matte dark gray	\$1,119	USD
1694-025-0120 matte brown	\$1,119	USD



# SEMI-REVEAL UNDERMOUNT OR DE

# **SOTTO**

You choose your installation with deep, fireclay kitchen sinks you can undermount, drop-in or install with semi-reveal ledge to create a true workstation sink.



• Fully glazed lip; Dual-mount sinks with workstation option

Accessories (Sold Separately) \*Accessories only work with drop-in or semi-reveal installations



SS Sink Rack 2300 20XX



SS Sink Strainer 2330 0001





SS Sink Rack 2300 20XX

SS Sink Strainer

2330 0001

BG GB MW MB



Prep Board w/ Knife Slots And Colanders



Prep Board w/3 Round Bowls 2320 0011



Colander Tray 2310 0005



Prep Board w/3 Rectangular Bowls 2320 0013



Expandable Colander 2310 0006



Wooden **Cutting Board** 2320 0001



Colander Tray 2310 0001



Prep Board Includes Large Mixing Bowl and Large Colander 2320 0015



Colander w/ Wooden Handles 2310 0003



Drain Cover 1220 XXX (Available in 9 Colors)



1362-XXX-0120 **Dual-Mount Single Bowl** 32" x 19" x 10" 61.9 lbs min. 35" wide base cabinet required





1360-XXX-0120 Dual-Mount Single Bowl 26.75" x 19" x 10" 54.8 lbs min. 30" wide base cabinet required

1360-001-0120 white	\$705 USD
1360-014-0120 biscuit	\$775 USD
1360-002-0120 matte white	\$881 USD
1360-004-0120 matte black	\$881 USD
1360-005-0120 black	\$881 USD
1360-006-0120 matte gray	\$881 USD
1360-010-0120 sapphire blue	\$881 USD
1360-020-0120 matte dark gray	\$881 USD
1360-025-0120 matte brown	\$881 USD



1627-XXX-0120 Dual-Mount Single Bowl 24" x 19" x 10" 53.46 lbs min. 27" wide base cabinet required





SEMI-REVEAL UNDERMOUNT OR DROP-IN

# **SOTTO BAR SINKS**

You choose your installation with deep, fireclay bar sinks you can undermount or drop-in. Added option for a semi-reveal, undermount installation on the square bar sink with a custom-fit cutting board cover.



#### **Included Accessories**



2330 0001

CH

#### Optional Accessories (Sold Separately)



Cutting Board 2320 0003



Expandable Colander 2310 0006



SS Sink Rack

2300 2009

SS Sink Strainer
2330 0001

BG GM MW MB



Drain Cover 1220 XXX (Available in 9 Colors)



1359-XXX-0120 Dual-Mount Single Bowl 18" x 18" x 9" 32.67 lbs min. 21" wide base cabinet required

1359-001-0120 white	\$422 USD
1359-014-0120 biscuit	\$464 USD
1359-002-0120 matte white	\$527 USD
1359-004-0120 matte black	\$527 USD
1359-005-0120 black	\$527 USD
1359-006-0120 matte gray	\$527 USD
1359-010-0120 sapphire blue	\$527 USD
1359-020-0120 matte dark gray	\$527 USD
1359-025-0120 matte brown	\$527 USD



1358-XXX-0120 Dual-Mount Single Bowl 12" x 18" x 8" 22.88 lbs min. 15" wide base cabinet for apron sinks required

1358-001-0120 white	\$332 USD
1358-014-0120 biscuit	\$365 USD
1358-002-0120 matte white	\$415 USD
1358-004-0120 matte black	\$415 USD
1358-005-0120 black	\$415 USD
1358-006-0120 matte gray	\$415 USD
1358-010-0120 sapphire blue	\$415 USD
1358-020-0120 matte dark gray	\$415 USD
1358-025-0120 matte brown	\$415 USD

#### Included Accessories

SS Sink Strainer 2330 0001

Optional Accessories (Sold Separately)



SS Sink Strainer 2330 0001 BG GM MW MB



Drain Cover 1220 XXX (Available in 9 Colors)



1361-XXX-0120 Dual-Mount Single Bowl Ø 18" x 10" 26.63 lbs min. 21" wide base cabinet required

1361-001-0120 white	\$541 USD
1361-014-0120 biscuit	\$595 USD
1361-002-0120 matte white	\$676 USD
1361-004-0120 matte black	\$676 USD
1361-005-0120 black	\$676 USD
1361-006-0120 matte gray	\$676 USD
1361-010-0120 sapphire blue	\$676 USD
1361-020-0120 matte dark gray	\$676 USD
1361-025-0120 matte brown	\$676 USD

#### Included Accessories



SS Sink Rack 2300 2011



SS Sink Strainer 2330 0001

#### Optional Accessories (Sold Separately)



SS Sink Rack 2300 2011



SS Sink Strainer 2330 0001 BG GM MW MB



Drain Cover 1220 XXX (Available in 9 Colors)





# **HIDE-AWAY** UNDERMOUNT OR DROP-

## **BAVENO**

Unique dual-mount, workstation sinks that completely hide away to create more counter space when needed. May be dropped-in or undermounted to completely conceal sink when used with telescopic, hide-away faucets. Great for small kitchens, laundry rooms, and bar areas.



• Fully glazed lip. Undermount or drop-in installation; create a completely hidden look when used with telescopic 2-hole faucets (Baveno Move or Baveno Move+); 3-hole sink model designed for use with a soap dispenser and a 2-hole faucet



SS Sink Rack 2300 20XX

SS Sink Strainer

2330 0001



Wooden Cutting (Inner Ledge) 2320 0006

Roller Mat

(Inner Ledge)

2350 0004



Colander w/ Wooden Handles (Inner Ledge) 2310 0007

Roller Mat

(Outer Ledge)

2350 0005



WoodenCutting Board/Covers (Outer Ledge) 2320 00XX (x2)







Optional Accessories (Sold Separately)

Colander Tray 2310 0005



Expandable Colander 2310 0006



Prep Board w/ Knife Slots And Colanders 2320 0009



1220 XXX

(Available in 9 Colors)

\$1,024 USD



SS Sink Strainer BG GB MW MB



Prep Board W/3Round Bowls 2320 0011



Prep Board w/3 Rectangular Bowls 2320 0013



Prep Board Includes Large Mixing Bowl and Large Colander 2320 0015

	0	0		
1 1	141		1	
	<b>a</b>			
				_

1633-XXX-0132

Dual-Mount, Hide-Away Single Bowl 2-hole faucet drilling 27" x 19" x 10" 49 lbs

min. 30" wide base cabinet required 2-hole setting for use with Baveno Move and Move+ faucets Includes select Bayeno accessories for inner and outer ledge

1633-001-0132 white	\$819 USD
1633-014-0132 biscuit	\$901 USD
1633-002-0132 matte white	\$1,024 USD
1633-004-0132 matte black	\$1,024 USD
1633-005-0132 black	\$1,024 USD
1633-006-0132 matte gray	\$1,024 USD
1633-010-0132 sapphire blue	\$1,024 USD
1633-020-0132 matte dark gray	\$1,024 USD

1633-025-0132 matte brown



#### 1633-XXX-0127

Dual-Mount, Hide-Away Single Bowl 3-hole faucet drilling 27" x 19" x 10" 49 lbs min. 30" wide base cabinet required

3rd left-set hole perfect for Baveno soap dispenser Includes select Baveno accessories for inner and outer ledges

1633-001-0127 white	\$819	USD
1633-014-0127 biscuit	\$901	USD
1633-002-0127 matte white	\$1,024	USD
1633-004-0127 matte black	\$1,024	USD
1633-005-0127 black	\$1,024	USD
1633-006-0127 matte gray	\$1,024	USD
1633-010-0127 sapphire blue	\$1,024	USD
1633-020-0127 matte dark gray	\$1,024	USD
1633-025-0127 matte brown	\$1,024	USD



#### 1695-XXX-0132

Dual-Mount, Hide-Away Single Bowl 2-hole faucet drilling

34" x 19" x 10" 60 lbs min. 36" wide base cabinet required 2-hole settings for use w/ Baveno Move and Move+ faucets Includes select Baveno accessories for inner and outer ledge

1695-001-0132 white	\$979 USD
1695-014-0132 biscuit	\$1,077 USD
1695-002-0132 matte white	\$1,224 USD
1695-004-0132 matte black	\$1,224 USD
1695-005-0132 black	\$1,224 USD
1695-006-0132 matte gray	\$1,224 USD
1695-010-0132 sapphire blue	\$1,224 USD
1695-020-0132 matte dark gray	\$1,224 USD
1695-025-0132 matte brown	\$1,224 USD




#### 1695-XXX-0127

Dual-Mount, Hide-Away Single Bowl 3-hole faucet drilling 34" x 19" x 10" 60 lbs min. 36" wide base cabinet required

3rd left-set hole perfect for Baveno soap dispenser Includes select Baveno accessories for inner and outer ledge

1695-001-0127 white	\$979 USD
1695-014-0127 biscuit	\$1,077 USD
1695-002-0127 matte white	\$1,224 USD
1695-004-0127 matte black	\$1,224 USD
1695-005-0127 black	\$1,224 USD
1695-006-0127 matte gray	\$1,224 USD
1695-010-0127 sapphire blue	\$1,224 USD
1695-020-0127 matte dark gray	\$1,224 USD
1695-025-0127 matte brown	\$1,224 USD





# GRANITE APRON FRONT SINKS



**BOCCHI Clean+** Easier to clean & stays clean longer



**Food-Safe** Absulately safe for food and safe for you



**Heat Proof** Extreme heat from pots and pans or almost anything



**Stain Resistant** Food/drink stains cannot stick



**UV-Protected** Won't fade or discolor



**Sound Dampening** Reduces noise and echoing



**Deep Basins** No more twisting and turning pans to fit



**Impact-Resistant** Extremely durable and stratch resistant



**Sloping Drains** Easy flow of water for easy cleaning





# REVERSIBLE

# **ARONA STEP-RIM**

Dual faced, apron-front workstation sinks that simplify your life and bring function and elegance to a new level; select accessories included.

Choose from a modern or a traditional front.



· Sinks are reversible, choose your preferred face style

#### **Included Accessories**




Wooden Cutting Board 2320 0005



Sink Strainer 2330 0005



Colander w/ Silicone Handles 2310 0004



Roller Mat 2350 0003

#### **Optional Accessories (Sold Separately)**



Colander Tray 2310 0005





Sink Strainer 2330 0001 BG GM MW MB



Expandable Colander 2310 0006



1600-XXX-0120 Apron-Front Single Bowl 33" x 20.5" x 9.5" 53 lbs min. 36" wide base cabinet for apron sinks required

1600-504-0120 matte black

1600-505-0120 metallic black

1600-506-0120 concrete gray

\$1,219 USD

\$1,219 USD

\$1,219 USD

# GRANITE DUAL-MOUNT SINKS



BOCCHI Clean+ Easier to clean & stays clean longer



Food-Safe
Absulately safe for food and safe for you



Heat Proof
Extreme heat from
pots and pans or
almost anything



Stain Resistant Food/drink stains cannot stick



**UV-Protected** Won't fade or discolor



Sound Dampening Reduces noise and echoing



**Deep Basins**No more twisting and turning pans to fit



Impact-Resistant
Extremely durable and
stratch resistant



**Sloping Drains**Easy flow of water for easy cleaning



# UNDERMOUNT OR DROP-IN

# **CAMPINO**

Classic granite sinks you can undermount or drop-in to add style and function to your kitchen or bar area.



• Pre-drilled for a single-hole faucet with options to punch-out additional holes as needed

Included Accessories

#### **Optional Accessories (Sold Separately)**



Sink Strainer 2330 0005



Sink Strainer 2330 0001 BG GM MW MB



Expandable Colander 2310 0006 Fits: 1602, 1604, 1606, 1608, 1634



2320 0004 Fits: 1604



**Cutting Board** 2320 0005 Fits: 1606, 1634



Roller Mat 2350 0003 Fits: 1606, 1608, 1634

2350 0005 Fits: 1602, 1604



Colander 2310 0008 Fits: 1604

2310 0003 Fits: 1606



Colander 2310 0004 Fits: 1634



1602-XXX-0126 **Dual-Mount Double Bowl** 33" x 22" x 9.5" 44 lbs min. 36" wide base cabinet required; pre-drilled for a single-hole faucet, prescored for easy punch out

of additional holes as needed

1602-504-0126 matte black \$551 USD 1602-505-0126 metallic black \$551 USD 1602-506-0126 concrete gray \$551 USD 1602-507-0126 milk white \$551 USD



1604-XXX-0126 **Dual-Mount Single Bowl** 

33" x 22" x 9.5" 45 lbs

min. 36" wide base cabinet required; pre-drilled for a single- hole faucet, prescored for easy punch out of additional holes as needed

1604-504-0126 matte black	\$505 USD
1604-505-0126 metallic black	\$505 USD
1604-506-0126 concrete gray	\$505 USD
1604-507-0126 milk white	\$505 USD



1634-XXX-0126

**Dual-Mount Single Bowl** 27" x 20" x 8" 32 lbs

min. 30" wide base cabinet required; pre-drilled for a single- hole faucet, prescored for easy punch out of additional holes as needed

1634-504-0126 matte black	\$460 USD
1634-505-0126 metallic black	\$460 USD
1634-506-0126 concrete gray	\$460 USD
1634-507-0126 milk white	\$460 USD



1606-XXX-0126

**Dual-Mount Single Bowl** 

24" x 20" x 8" 29 lbs min. 27" wide base cabinet required; pre-drilled for a single-hole faucet, prescored for easy punch out of additional holes as needed

1606-504-0126 matte black	\$403 USD
1606-505-0126 metallic black	\$403 USD
1606-506-0126 concrete gray	\$403 USD
1606-507-0126 milk white	\$403 USD



1608-XXX-0126

**Dual-Mount Single Bowl** 

16" x 20" x 8" 22 lbs min. 19" wide base cabinet required; pre-drilled for a single- hole faucet, prescored for easy punch out of additional holes as needed

1608-504-0126 matte	black \$392 USD
1608-505-0126 metall	ic black \$392 USD
1608-506-0126 concre	ete gray \$392 USD
1608-507-0126 milk w	hite \$392 USD









# HIDE-AWAY UNDERMOUNT

## **BAVENO LUX**

Unique undermount, workstation sink that completely hides away to create more counter space when needed.

Great for small kitchens, laundry rooms, and bar areas.



• Sinks are predrilled for a single hole faucet with options for easy punch out of additional holes. 1616 Models may be installed as a drop-in or undermount; if installed as a drop-in covers will sit above the counter height / 1618 models are undermount only (leveling bands on 1618 sides are completely hidden after installation)

**Included Accessories** 



Wooden Cutting Board 2320 0006



Sink Strainer 2330 0005



Colander w/ Wooden Handles 2310 0007



Roller Mat 2350 0004



**HPL Cutting Board** / Covers 2320 0016 (x2) (included with 161X-XXX-0126HP models only; otherwise sold separately)

#### **Optional Accessories (Sold Separately)**



Prep Board w/ Knife Slots And Colanders 2320 0008



Prep Board w/3 Round Bowls 2320 0010



Prep Board w/3 Rectangular Bowls 2320 0012



Sink Strainer 2330 0001



Prep Board Includes Large Mixing Bowl and Large Colander 2320 0014



BG GM MW MB



**HPL Cutting Board** / Covers 2320 0016 (x2) (included with 161X-XXX-0126HP models only; otherwise sold separately)



1616-XXX-0126 **Dual-Mount, Single Bowl** 33.75" x 20" x 9.5" 39 lbs min. 36" wide base cabinet required



1616-504-0126 matte black 1616-505-0126 metallic black

1616-506-0126 concrete gray 1616-507-0126 milk white

\$902 USD \$902 USD

\$902 USD

\$902 USD



**1616-XXX-0126HP**Dual-Mount, Single Bowl WITH COVERS
33.75" x 20" x 9.5" 48 lbs
min. 36" wide base cabinet required







1618-XXX-0126 Undermount, Double Bowl 33.75" x 20" x 9.5" 39 lbs min. 36" wide base cabinet required



1618-XXX-0126HP Undermount, Double Bowl WITH COVERS 33.75" x 20" x 9.5" 48 lbs min. 36" wide base cabinet required







# INTEGRATED DRAIN BOARD

## **LEVANZO**

Dual-mount sinks with extended and reversible drain boards designed to keep wet areas contained and counters clean and dry.

Maximizes workspace and elegantly keeps wet areas contained.



• Undrilled to allow for reversible installation with easy punch-out for single-hole faucet setting on either side to allow for drain board to be placed on left or right.

May be installed as a drop-in or undermount with integrated drain board set to the desired side. Drain board may be extended over side cabinets to allow for more flexible installations. Fits on cabinets as small as 24 inches wide.

#### **Included Accessories**

#### **Optional Accessories (Sold Separately)**



Sink Strainer 2330 0005



Expandable Colander 2310 0006



Roller Mat 2350 0003



Sink Strainer 2330 0001



#### 1635-XXX-0120

Dual-Mount Single Bowl w/ Drain Board 39" x 20" x 8" 42 lbs

min. 24" wide base cabinet required + extra space to one side to accommodate the drain board, reversible

1635-504-0120 matte black \$613 USD 1635-505-0120 metallic black \$613 USD 1635-506-0120 concrete gray \$613 USD Side View:





# KITCHEN FAUCETS





- 1.75 gpm flow rate
- Brass body
- 35mm Ceramic Cartridge
- Standard or Needle Spray (Baveno Move and Move+ have standard only)
- 90° forward handle (Baveno Move and Move+ feature side control)
- Weighted, nylon braided pulldown and goose neck hoses
- 3.5" extended shank for easier installation on thick counters
- Extra-long (24") supply hoses
- Comes with stabilizer flange to make installation easier on thinner counters



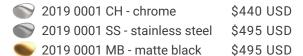
	2023 0001	CH - chrome	\$308 USD
	2023 0001	SS - stainless steel	\$352 USD
	2023 0001	MB - matte black	\$352 USD
-	2023 0001	BG - brushed gold	\$352 USD



2024 0001	CH - chrome	\$264 USD
2024 0001	SS - stainless steel	\$292 USD
2024 0001	MB - matte black	\$292 USD
2024 0001	BG - brushed gold	\$292 USD



2019 0001 XX Maggiore 2.0 Faucet 26" tall x 4.5" wide 5 lbs





2020 0001 XX Livenza 2.0 Faucet 24" tall x 4.5" wide 4 lbs

2020 0001	CH - chrome	\$330 USD
2020 0001	SS - stainless steel	\$374 USD
2020 0001	MB - matte black	\$374 USD



2025 0001 CH - chrome	\$308 USD
2025 0001 SS - stainless steel	\$352 USD
2025 0001 MB - matte black	\$352 USD
2025 0001 BG - brushed gold	\$352 USD



2026 0001 CH - chrome	\$308 USD
2026 0001 SS - stainless steel	\$352 USD
2026 0001 MB - matte black	\$352 USD
2026 0001 BG - brushed gold	\$352 USD



- 1.75 gpm flow rate
- Brass body
- 28 or 35 mm Ceramic Cartridges
- Standard or Needle Spray (Baveno Move and Move+ have standard only)
- 90° forward handle (Baveno Move and Move+ feature side control)
- Weighted, nylon braided pulldown and goose neck hoses
- Extra-long (24") supply hoses
- 3.5" extended shank for easier installation on thick counters
- Comes with stabilizer flange to make installation easier on thinner counters



2027 0001	CH - chrome	\$765 \	JSD
2027 0001	SS - stainless steel	\$798 \	JSD
2027 0001	GM - gun metal	\$875 \	JSD
2027 0001	BG - brushed gold	\$875 \	JSD



2028 0001 XX Baveno Duo Faucet 16.5" tall x 8.75" wide 4 lbs

2028 0001 CH - chrome	\$435 USD
2028 0001 SS - stainless steel	\$501 USD
2028 0001 MB - matte black	\$501 USD
2028 0001 MW - matte white	\$501 USD
2028 0001 GM - gun metal	\$545 USD
2028 0001 BG - brushed gold	\$545 USD





#### BAVENO MOVE & BAVENO MOVE+ FEATURE TELESCOPIC MOVEMENT TO EASILY STORE BENEATH ACCESSORIES ON BAVENO SINKS AND COMPLETELY HIDE AWAY





2030 0001 JB - jet black

BOCCHI Co. reserves the right to make changes to colors/finishes, dimensions and prices of the products at any time. Colors/finishes may look different in real life. Product must be seen for actual color/finish example.

\$600 USD

## **SOAP DISPENSERS**



#### 2340 0005 XX Lesina 2.0 Soap Dispenser Brass body w/ 12oz. reservoir Pull-off top for easy refill

2340 0005 CH - chrome	\$50 USD
2340 0005 SS - stainless steel	\$55 USD
2340 0005 MB - matte black	\$55 USD
2340 0005 BG - brushed gold	\$55 USD



#### 2340 0006 XX Tronto 2.0 Soap Dispenser Brass body w/ 12oz. reservoir Pull-off top for easy refill

2340 0006 CH - chrome		\$50	USD
2340 0006 SS - stainless s	steel	\$55	USD
2340 0006 MB - matte bla	ck	\$55	USD
2340 0006 BG - brushed g	old	\$55	USD

## **DECK PLATES**



2180 0003 XX Contemporary Deck Plate ABS body Rust and corrosion resistant

2180 0003 CH - chrome	\$28 USD
2180 0003 SS - stainless steel	\$33 USD
2180 0003 MB - matte black	\$33 USD
2180 0003 BG - brushed gold	\$33 USD



2180 0004 XX
Traditional Deck Plate
Stainless Steel body
Rust and corrosion resistant

	2180	0004	CH - chror	ne	\$28	USD
	2180	0004	SS - stainl	ess steel	\$33	USD
	2180	0004	MB - matte	e black	\$33	USD
	2180	0004	BG - brush	ed gold	\$33	USD

# KITCHEN COLLECTION

## **DISPENSERS CONT. & SINK PARTS**



#### 2340 0007 XX Baveno Soap Dispenser Brass body w/ 10.75oz. reservoir Pull-off top for easy refill

\$182 USD
\$215 USD
\$204 USD
\$204 USD
\$215 USD
\$215 USD

NOTES: MB Matte Black finish will also match the JB Jet Black finish on the Baveno Move+ faucets

Will fit under the sink covers on the Baveno 1633-XXX-0127 and 1695-XXX-0127 sinks when used with Baveno Move or Baveno Move+ faucets

#### **Strainers** Standard USA 3.5 in. Diameter



2330 0001MW matte white \$53 USD (Fits to fireclay and granite sinks)



2330 0001MB matte black \$53 USD (Fits to fireclay and granite sinks)



2330 0001GM gun metal \$53 USD (Fits to fireclay and granite sinks)



2330 0001CH chrome (Fits to fireclay and granite sinks) \$53 USD 2330 0005CH chrome

(Fits only to granite sinks)



2330 0001BG brushed gold \$53 USD (Fits to fireclay and granite sinks)



#### 2360 0XXX Porcelain Touch-Up Glaze Color-matched to fireclay sinks Repair kit to hide small damages

2360 0001 white	\$42 USD
2360 0014 biscuit	\$42 USD
2360 0002 matte white	\$42 USD
2360 0004 matte black	\$42 USD
2360 0005 black	\$42 USD
2360 0006 matte gray	\$42 USD
2360 0010 sapphire blue	\$42 USD
2360 0020 matte dark gray	\$42 USD
2360 0025 matte brown	\$42 USD



1220 0XX Luxury Drain Cover

Color-matched fireclay. Sits above strainer to allow for easy water flow while providing chic cover for use with fireclay sinks.

1220 001 white	\$22 USD
1220 014 biscuit	\$25 USD
1220 002 matte white	\$28 USD
1220 004 matte black	\$28 USD
1220 005 black	\$28 USD
1220 006 matte gray	\$28 USD
1220 010 sapphire blue	\$28 USD
1220 020 matte dark gray	\$28 USD
1220 025 matte brown	\$28 USD



# WORKSTATION SINK ACCESSORIES







## **COLANDERS**

- · All accessories may be ordered individually
- NOTE: some sinks are sold with certain accessories already included, refer to sink details for complete list of what is included
- Sotto sinks (non-step-rim models) require either a drop-in OR an undermount installation with an 11/16" semi-reveal, to be compatible with their selected accessories
- Stainless Steel accessories and parts are dishwasher safe





**2310 0003** 17-1/8" x 8" x 3" Colander (Mahogany/Stainless Steel) **Fits:** 1344, 1348, 1360, 1362, 1504, 1505, 1606, 1627, 1628

#### \$105 USD



**2310 0006** 13" to 17" x 10" x 4" Expandabl&olander (PP/Stainless Steel)

Fits: 1136, 1137, 1138, 1139, 1344, 1348, 1359, 1360, 1362, 1481, 1504, 1505, 1600, 1602, 1604, 1606, 1608, 1616, 1618, 1627, 1628, 1634, 1635, 1693, 1694, and inner ledge for 1633 & 1695




**2310 0004** 17" x 6" x 2-1/4" Colander (Silicone/Stainless Steel) Fits: 1600, 1606, 1608, 1634

#### \$94 USD



**2310 0007** 16" x 8" x 3" Colander (Mahogany/Stainless Steel) Fits: 1616, 1618, 1693, 1694, and inner ledge for 1633 & 1695



**2310 0005** 17-1/8" x 12" x 2" Colander Tray (Stainless Steel) Fits: 1344, 1348, 1360, 1362, 1504, 1505, 1606, 1627, 1628

#### \$83 USD



**2310 0008** 18-7/8" x 8" x 3" Colander (Mahogany/Stainless Steel) Fits: 1500, 1501, 1551 and 1604

\$61 USD \$94 USD \$112 USD

### **CUTTING & PREP BOARDS**



**2320 0001** 17-1/8" x 11-7/8" x 7/8" Cutting Board (Mahogany) Fits: 1344, 1348, 1360, 1362, 1504, 1505, 1627, 1628

#### \$88 USD



**2320 0005** 16-3/4" x 11-1/2" x 7/8" Cutting Board (Mahogany) Fits: 1600, 1606, 1634

#### \$105 USD



2320 0008 16" x 7-7/8" x 7/8" Prep Board (Mahogany/Stainless Steel) w/ Knife Slots & 2 Colander Bowls Fits: 1616, 1618, 1693, 1694, and inner ledge for 1633 & 1695

#### \$99 USD



**2320 0011** 17-1/8" x 7-7/8" x 7/8" Prep Board (Mahogany/Stainless Steel) w/ 3 Solid, Round Prep Bowls Fits: 1344, 1348, 1360, 1362, 1504, 1505, 1627, 1628

#### \$116 USD



**2320 0003** 16-1/8" x 16-1/8" x 7/8" Cutting Board (Mahogany) Fits: 1359

#### \$88 USD



**2320 0006** 16" x 11-1/2" x 7/8" Cutting Board (Mahogany) Fits: 1616, 1618, 1693, 1694, and inner ledge for 1633 & 1695

#### \$83 USD



**2320 0009** 17-1/8" x 7-7/8" x 7/8" Prep Board (Mahogany/Stainless Steel) w/ Knife Slots & 2 Colander Bowls **Fits:** 1344, 1348, 1360, 1362, 1504, 1505, 1627, 1628

#### \$105 USD



**2320 0012** 16" x 8-2/3" x 7/8" Prep Board (Mahogany/Stainless Steel) w/ 3 Solid, Rectangular Prep Bowls Fits: 1616, 1618, 1693, 1694, and inner ledge for 1633 & 1695

#### \$110 USD



**2320 0004** 18-1/2" x 11-1/2" x 7/8" Cutting Board (Mahogany)
Fits: 1500, 1501, 1551 and 1604

#### \$99 USD



2320 0007 20-1/2" x 12-3/4" x 7/8" Cutting Board/Cover (Mahogany) 2 required to cover sink Fits: 1633 (outer ledge)

#### \$105 USD / per board



**2320 0010** 16" x 7-7/8" x 7/8" Prep Board (Mahogany/Stainless Steel) w/ 3 Solid, Round Prep Bowls **Fits:** 1616, 1618, 1693, 1694, and inner ledge for 1633 & 1695

#### \$110 USD



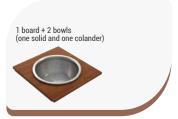
**2320 0013** 17-1/8" x 8-2/3" x 7/8" Prep Board (Mahogany/Stainless Steel) w/ 3 Solid, Rectangular Prep Bowls Fits: 1344, 1348, 1360, 1362, 1504, 1505, 1627, 1628

#### \$116 USD

## PREP BOARDS & ROLLER MATS

- · All accessories may be ordered individually
- NOTE: some sinks are sold with certain accessories already included, refer to sink details for complete list of what is included
- Sotto sinks (non step-rim models) require either a drop-in OR an undermount installation with an 11/16 inch semi-reveal, to be compatible with their selected accessories
- Stainless Steel accessories and parts are dishwasher safe






**2320 0014** 16" x 15" x 7/8" Prep Board (Mahogany/Stainless Steel) w/ Large Solid (1) & Colander (1) Bowls **Fits**: 1616, 1618, 1693, 1694, and inner ledge for 1633 & 1695

#### \$138 USD



2320 0019 16-1/8" x 15-1/2" x 3/8" Cutting Board / Cover (Mahogany) required to cover sink Fits: 1695 (outer ledge)


#### \$110 USD





**2320 0015** 17-1/8" x 15" x 7/8" Prep Board (Mahogany/Stainless Steel) w/ Large Solid (1) & Colander (1) Bowls Fits: 1344, 1348, 1360, 1362, 1504, 1505, 1627, 1628

#### \$143 USD



**2350 0001** 17-1/8" x 12-1/2" x 3/8" Roller Mat (heat safe stainless steel) **Fits**: 1344, 1348, 1360, 1362, 1504, 1505, 1627, 1628

#### \$72 USD


**2350 0004** 16" x 12-1/2" x 3/8" Roller Mat (heat safe stainless steel) Fits: 1616, 1618, 1693, 1694, and inner ledge for 1633 & 1695

#### \$72 USD




2320 0016 16-1/8" x 15-1/2" x 3/8"
Cutting Board / Cover (HPL)
2 required to cover sink
Fits: 1616 and 1618

#### \$171 USD



**2350 0003** 16-3/4" x 12-1/2" x 3/8" Roller Mat (heat safe stainless steel) **Fits**: 1600, 1606, 1608, 1634, and 1635

#### \$72 USD



**2350 0005** 20-1/2" x 12-1/2" x 3/8" Roller Mat (heat safe stainless steel) **Fits**: 1633 (outer ledge), 1500, 1501, 1551, 1602, and 1604

\$72 USD

# WORKSTATION SINKS ACCESSORY & PREP BOARD BUNDLES



#### 2370 0001

Accessories Bundle

2350 0001 Roller Mat, 2310 0003 Colander, 2320 0001 Cutting Board Fits: 1360, 1362, 1627

#### \$234 USD



### **2370 0003** Prep Board

2320 0009 Prep board with knife slots and colanders, 2320 0011 Prep board with 3 solid, round bowls, 2320 0013 Prep board with 3 solid rectangular bowls, 2320 0015 Prep board with 1 prep board and large colander and large mixing bowl

**Fits:** 1344, 1348, 1360, 1362, 1504, 1505, 1627, 1628

\$370 USD




#### 2370 0002

Accessories Bundle

2350 0005 Roller Mat, 2310 0008 Colander, 2320 0004 Cutting Board Fits: 1500, 1501, 1551

#### \$250 USD



### **2370 0004** Prep Board

2320 0008 Prep board with knife slots and colanders, 2320 0010 Prep board with 3 solid, round bowls, 2320 0012 Prep board with 3 solid rectangular bowls, 2320 0014 Prep board with 1 board and large mixing bowl

**Fits:** 1616, 1618, 1693, 1694, and inner ledge for 1633 & 1695

#### \$403 USD







# **SINK RACKS 2.0**

- Custom fit to each sink and available in four stunning designer colors.
- Provides a stable base for dishes, while allowing a free flow of water below
- Flexibility to absorb impact from falling dishes and help protect against dish breakage
- Enhanced and enclosed rubber feet protect against scuff marks and prevent water and stain build-up inside of foot
- \* Stainless Steel/Chrome finished grids are included with the purchase of fireclay kitchen sinks; upgraded finishes are sold separately



# SINK RACKS 2.0 FEATURING IMPROVED FEET & STABILITY

Available in 4 Colors.

Standard Color



Premium Colors



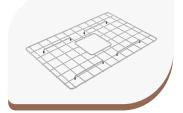
Gun Metal (GM)



Matte Black (MB)

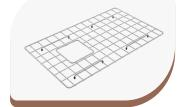


Brushed Gold (BG)



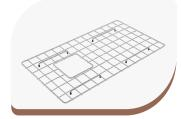
#### 2300 2001

Fits: Contempo 27 (1356-XXX-0120) Stainless Steel Sink Rack \$94 USD \$132 USD **Premium Colors** 



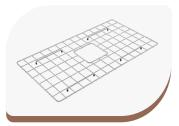
#### 2300 2002

Fits: Contempo 30 (1346-XXX-0120) Stainless Steel Sink Rack \$116 USD \$163 USD **Premium Colors** 



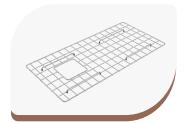
#### 2300 2003

Fits: Contempo Step-Rim 30 (1344-XXX-0120) Stainless Steel Sink Rack \$116 USD \$163 USD **Premium Colors** 



### 2300 2004

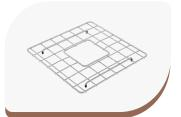
Fits: Vigneto 33 (1353-XXX-0120), Contempo 33 (1352-XXX-0120) & Step-Rim 33 (1504-XXX-0120) Stainless Steel Sink Rack \$132 USD Premium Colors \$185 USD



#### 2300 2005

Fits: Contempo 36 (1354-XXX-0120) & Step-Rim 36 (1505-XXX-0120)

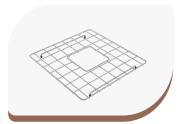
Stainless Steel Sink Rack \$149 USD **Premium Colors** \$209 USD



#### 2300 2006

Fits: Contempo Step-Rim 36D (1348-XXX-0120)

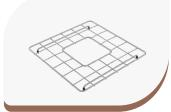
(2 required per sink)
Stainless Steel Sink Rack \$83 USD **Premium Colors** \$117 USD



#### 2300 2007

Fits: Contempo 36D (1350-XXX-0120) (2 required per sink)

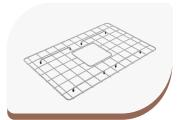
Stainless Steel Sink Rack \$83 USD \$117 USD **Premium Colors** 



### 2300 2009

Fits: Sotto 18 (1359-XXX-0120)

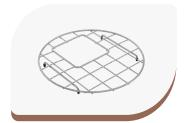
Stainless Steel Sink Rack \$83 USD \$117 USD **Premium Colors** 



## 2300 2010

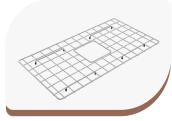
Fits: Sotto 27 (1360-XXX-0120)

Stainless Steel Sink Rack \$94 USD \$132 USD **Premium Colors** 



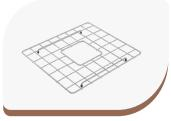
#### 2300 2011

Fits: Sotto 18R (1361-XXX-0120) Stainless Steel Sink Rack \$94 USD \$132 USD **Premium Colors** 



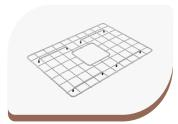
#### 2300 2012

Fits: Sotto 32 (1362-XXX-0120) Stainless Steel Sink Rack \$132 USD \$185 USD **Premium Colors** 



#### 2300 2013

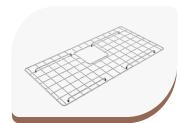
Fits: Classico 20 (1136-XXX-0120) Stainless Steel Sink Rack \$105 USD \$147 USD **Premium Colors** 



2300 2014

Fits: Classico 24 (1137-XXX-0120)

Stainless Steel Sink Rack \$116 USD \$163 USD **Premium Colors** 



#### 2300 2035

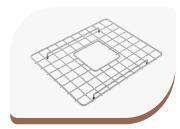
Fits: Nuova 34 (1500-XXX-0127) Nuova Pro 34 (1551-XXX-0120) Stainless Steel Sink Rack \$132 USD **Premium Colors** \$185 USD



2300 2058

Fits: Baveno 27 (1633-XXX-01XX)

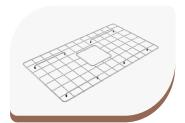
Stainless Steel Sink Rack \$132 USD **Premium Colors** \$185 USD



#### 2300 2070

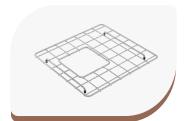
Fits: Sotto Step-Rim 34D (Large Bowl) (1694-XXX-0120)

Stainless Steel Sink Rack \$105 USD \$147 USD **Premium Colors** 



#### 2300 2015

Fits: Classico 30 (1138-XXX-0120) & Aderci 30 (1481-XXX-0120) Stainless Steel Sink Rack \$132 USD \$185 USD **Premium Colors** 

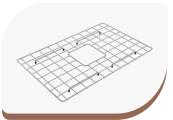


#### 2300 2036

Fits: Nuova 34D (1501-XXX-0127)

(2 required per sink)

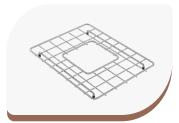
Stainless Steel Sink Rack \$83 USD **Premium Colors** \$117 USD



## 2300 2059

Fits: Contempo Step-Rim 27 (1628-XXX-0120)

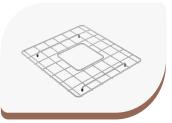
Stainless Steel Sink Rack \$132 USD **Premium Colors** \$185 USD



#### 2300 2071

Fits: Sotto Step-Rim 34D (Small Bowl) (1694-XXX-0120)

Stainless Steel Sink Rack \$83 USD \$117 USD **Premium Colors** 

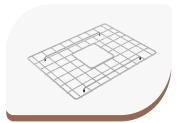


#### 2300 2016

Fits: Classico 33D (1139-XXX-0120)

(2 required per sink)

Stainless Steel Sink Rack \$83 USD \$117 USD **Premium Colors** 



#### 2300 2056

Fits: Sotto 24 (1627-XXX-0120)

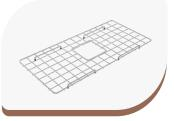
Stainless Steel Sink Rack \$116 USD \$163 USD **Premium Colors** 



# 2300 2069

Fits: Sotto Step-Rim 34 (1693-XXX-0120)

Stainless Steel Sink Rack \$132 USD **Premium Colors** \$185 USD



#### 2300 2072

Fits: Baveno Hide-Away 34 (1695-XXX-01XX)

Stainless Steel Sink Rack \$132 USD \$185 USD **Premium Colors** 

# **FIRECLAY BATHROOM FIXTURES**



**Food-Safe** Safe for toothpastes and medicines





Food-Safe Safe for toothpastes and medicines





**Super Smooth Surface** 19 times smoother than ordinary Fireclay surface







# **ETNA**

Unique line of fine fireclay bathroom sinks with a chic artist's palette shape to the basins.




### 1075-XXX-0125 Pedestal Sink w/ Monoblock Integrated Base 23" x 17" x 34" 112.46 lbs comes with a color-matched, pop-up drain & cover

1075-001-0125 white	\$2,812 USD
1075-002-0125 matte white	\$3,515 USD
1075-004-0125 matte black	\$3,515 USD
1075-005-0125 black	\$3,515 USD
1075-010-0125 sapphire blue	\$3,515 USD



### 1115-XXX-0125 Wall-Mounted Sink 35-1/2" x 18" x 4" 50.07 lbs comes with a color-matched, pop-up drain & cover

1115-001-0125 white	\$615 USD
1115-014-0125 biscuit	\$677 USD
1115-002-0125 matte white	\$769 USD
1115-004-0125 matte black	\$769 USD
1115-005-0125 black	\$769 USD
1115-006-0125 matte gray	\$769 USD
1115-010-0125 sapphire blue	\$769 USD
1115-012-0125 orange	\$769 USD
1115-029-0125 matte ice blue	\$769 USD
1115-033-0125 matte mint green	\$769 USD





## 1114-XXX-0125 Vessel Sink 23" x 14-1/2" x 4" 15.37 lbs comes with a color-matched, pop-up drain & cover

1114-001-0125 white	\$439 USD
1114-014-0125 biscuit	\$483 USD
1114-002-0125 matte white	\$549 USD
1114-004-0125 matte black	\$549 USD
1114-005-0125 black	\$549 USD
1114-006-0125 matte gray	\$549 USD
1114-010-0125 sapphire blue	\$549 USD
1114-012-0125 orange	\$549 USD
1114-029-0125 matte ice blue	\$549 USD
1114-033-0125 matte mint green	\$549 USD
1114-401-0125 platinum	\$878 USD
1114-403-0125 matte gold	\$878 USD



1162-XXX-0125 Monoblock Vessel Sink 23" x 17" x 16" 61 lbs comes with a color-matched, pop-up drain & cover

1162-001-0125 white	\$1,406 USD
1162-014-0125 biscuit	\$1,547 USD
1162-002-0125 matte white	\$1,758 USD
1162-004-0125 matte black	\$1,758 USD
1162-005-0125 black	\$1,758 USD
1162-006-0125 matte gray	\$1,758 USD
1162-010-0125 sapphire blue	\$1,758 USD
1162-012-0125 orange	\$1,758 USD
1162-029-0125 matte ice blue	\$1,758 USD
1162-033-0125 matte mint green	\$1,758 USD



### 7712-XXXX-1162 Wooden Bench 47" x 20" x 16" 50 lbs bench only, sink sold separately; pre-cut to fit plumbing

	7712-1610-1162 matte gray finish	\$1,600	USD
9	7712-1710-1162 walnut finish	\$1,600	USD





# **FENICE**

Unique minimalist line of fine fireclay bathroom sinks with multiple base options.



### 1489-XXX-0126 Vessel Sink 21-3/4" x 17-3/4" x 5-1/2" 19.71 lbs single-hole faucet setting, w/out overflow

1489-001-0126 white	\$438 USD
1489-014-0126 biscuit	\$482 USD
1489-002-0126 matte white	\$548 USD
1489-004-0126 matte black	\$548 USD
1489-005-0126 black	\$548 USD
1489-006-0126 matte gray	\$548 USD
1489-010-0126 sapphire blue	\$548 USD
1489-012-0126 orange	\$548 USD
1489-029-0126 matte ice blue	\$548 USD
1489-033-0126 matte mint green	\$548 USD



# **7008-XXXX-1490**Wall-Hung Cabinet Base 33"L x 18-1/2"D x 17-1/4"H 49 lbs Sink sold separately, compatible with 1490-XXX-0126 sink only; height and weight is without sink; drawers

feature drain guides and soft close glides

7008-0157-1490 white	\$1,234 USD
7008-2058-1490 anthracite	\$1,234 USD





# 1490-XXX-0126 Wall-Mounted Sink 35-1/2" x 18" x 5-1/2" 40.74 lbs single-hole faucet setting, w/out overflow; may be set on counter, used with metal console legs or Fenice furniture base

1490-001-0126 white	\$514 USD
1490-014-0126 biscuit	\$566 USD
1490-002-0126 matte white	\$643 USD
1490-004-0126 matte black	\$643 USD
1490-005-0126 black	\$643 USD
1490-006-0126 matte gray	\$643 USD
1490-010-0126 sapphire blue	\$643 USD
1490-012-0126 orange	\$643 USD
1490-029-0126 matte ice blue	\$643 USD
1490-033-0126 matte mint green	\$643 USD



	W		
3930 0001 S - Satin Nickel		\$721	USD
3930 0001 F - Matte Black		\$794	USD
3930 0001 G - Matte Gold		\$1,082	USD





# **FIRENZE**

Unique fine fireclay vessel sinks and sleek wall-hung toilets to add style to any room.



# 1304-XXX-0129

Wall-Hung Toilet Bowl 13-1/2" x 21" x adjustable height 65.54 lbs vitreous china; use with A0332-XXX seat only; in-wall tank sold separately compatible with standard and dual flush models

1304-001-0129 white	\$439 USD
1304-014-0129 biscuit	\$483 USD
1304-002-0129 matte white	\$549 USD
1304-004-0129 matte black	\$549 USD
1304-005-0129 black	\$549 USD



#### A0332-XXX

Soft-Close Toilet Seat Ultra-slim with squared front, 5 lbs compatible with 1304-XXX-0129 toilet only

A0332-001 white	\$178 USD
A0332-014 biscuit	\$196 USD
A0332-002 matte white	\$223 USD
A0332-004 matte black	\$223 USD
A0332-005 black	\$223 USD





# 1074-XXX-0126 Vessel Sink

20" x 16-1/2" x 5-1/2" 29.00 lbs single-hole faucet setting, w/out overflow

1074-001-0126 white	\$332 USD
1074-014-0126 biscuit	\$366 USD
1074-002-0126 matte white	\$415 USD
1074-004-0126 matte black	\$415 USD
1074-005-0126 black	\$415 USD
1074-006-0126 matte gray	\$415 USD
1074-010-0126 sapphire blue	\$415 USD
1074-012-0126 orange	\$415 USD
1074-029-0126 matte ice blue	\$415 USD
1074-033-0126 matte mint green	\$415 USD



# **LAVITA**

Timelessly elegant, wall-hung console sink in fine fireclay.

Mix-and-match tops with metal or fireclay leg sets.





#### 1168-XXX-0127

Wall-Hung Console Sink Top 40" x 19-3/4" x 33.5" 61.01 lbs

3-hole faucet setting (8"), w/ overflow, compatible with 1169-XXX-0320 leg set and 3930-0001-XX Metal Console Legs

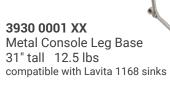
1168-001-0127 white	\$601 USD
1168-014-0127 biscuit	\$662 USD
1168-002-0127 matte white	\$752 USD
1168-004-0127 matte black	\$752 USD
1168-005-0127 black	\$752 USD



### 1169-XXX-0320

Fireclay Leg Set 31" tall 11.00 lbs 2 legs per set, compatible with 1168-XXX-0127 top only

1169-001-0320 white	\$422 USD
1169-014-0320 biscuit	\$465 USD
1169-002-0320 matte white	\$528 USD
1169-004-0320 matte black	\$528 USD
1169-005-0320 black	\$528 USD
1169-401-0320 platinum	\$844 USD
1169-403-0320 matte gold	\$844 USD







# **MILANO**

Sleek fine fireclay sinks that can be wall-hung, counter set, or installed with metal console legs.



# 1376-XXX-012X

Wall-Hung Sink 24" x 18-1/3" x 4-3/4" 34.92 lbs

single-hole faucet setting (end code -0126); 3-hole faucet setting (end code -0127); with overflow; wmay be set on counter or used with metal console legs

1376-001-012x white	\$349 USD
1376-014-012x biscuit	\$384 USD
1376-002-012x matte white	\$437 USD
1376-004-012x matte black	\$437 USD
1376-005-012x black	\$437 USD



#### 1377-XXX-012X

Wall-Hung Sink

32" x 18-1/3" x 4-3/4" 48.28 lbs

single-hole faucet setting (end code -0126); 3-hole faucet setting (end code -0127); with overflow; may be set on counter or used with metal console legs

1377-001-012x white	\$377 USD
1377-014-012x biscuit	\$415 USD
1377-002-012x matte white	\$472 USD
1377-004-012x matte black	\$472 USD
1377-005-012x black	\$472 USD
1377-006-012x matte gray	\$472 USD
1377-010-012x sapphire blue	\$472 USD
1377-012-012x orange	\$472 USD
1377-029-012x matte ice blue	\$472 USD
1377-033-012x matte mint green	\$472 USD



1376-006-012x matte gray	\$437 USD
1376-010-012x sapphire blue	\$437 USD
1376-012-012x orange	\$437 USD
1376-029-012x matte ice blue	\$437 USD
1376-033-012x matte mint green	\$437 USD



### 1378-XXX-012X

Wall-Hung Sink

40" x 18-1/3" x 5-1/4" 59.88 lbs

single-hole faucet setting (end code -0126); 3-hole faucet setting (end code -0127); with overflow; may be set on counter or used with metal console legs

1378-001-012x white	\$460 USD
1378-014-012x biscuit	\$506 USD
1378-002-012x matte white	\$575 USD
1378-004-012x matte black	\$575 USD
1378-005-012x black	\$575 USD
1378-006-012x matte gray	\$575 USD
1378-010-012x sapphire blue	\$575 USD
1378-012-012x orange	\$575 USD
1378-029-012x matte ice blue	\$575 USD
1378-033-012x matte mint green	\$575 USD





#### 1393-XXX-0132

Wall-Hung Sink
47-1/2" x 18-1/2" x 5-1/4" 72.53 lbs
double basin each with a single-hole faucet setting; with overflow;
may be set on counter or used with metal console legs

1393-001-0132 white	\$660 USD
1393-014-0132 biscuit	\$726 USD
1393-002-0132 matte white	\$825 USD
1393-004-0132 matte black	\$825 USD
1393-005-0132 black	\$825 USD
1393-006-0132 matte gray	\$825 USD
1393-010-0132 sapphire blue	\$825 USD
1393-012-0132 orange	\$825 USD
1393-029-0132 matte ice blue	\$825 USD
1393-033-0132 matte mint green	\$825 USD





#### 1394-XXX-012X

Wall-Hung Sink

47-1/2" x 18-1/2" x 5-1/4" 67.90 lbs

single-hole faucet setting (end code -0126); 3-hole faucet setting (end code -0127); with overflow; may be set on counter or used with metal console legs

1394-001-012x white	\$660 USD
1394-014-012x biscuit	\$726 USD
1394-002-012x matte white	\$825 USD
1394-004-012x matte black	\$825 USD
1394-005-012x black	\$825 USD
1394-006-012x matte gray	\$825 USD
1394-010-012x sapphire blue	\$825 USD
1394-012-012x orange	\$825 USD
1394-029-012x matte ice blue	\$825 USD
1394-033-012x matte mint green	\$825 USD

### 3930 0001 XX Metal Console Leg Base 31" tall 12.5 lbs compatible with Milano 1376, 1377, 1378, 1393, and 1394 sinks





# MILANO (cont.)

Sleek, space saving options that bring big style to any room.



#### 1632-XXX-0129

Wall-Hung Elongated Toilet Bowl 13-1/2" x 21" x adjustable height 62.25 lbs vitreous china, compatible with standard USA elongated seats (sold separately); In-wall tank also sold separately compatible with standard and dual flush models

1632-001-0129 white	\$449 USD
1632-014-0129 biscuit	\$494 USD
1632-002-0129 matte white	\$562 USD
1632-004-0129 matte black	\$562 USD
1632-005-0129 black	\$562 USD



### A0337-XXX

Soft-Close Toilet Seat Elongated front, 5 lbs compatible with 1632-XXX-0129 toilet and other standard elongated models

A0337-001 white	\$178 USD
A0337-014 biscuit	\$196 USD
A0337-002 matte white	\$223 USD
A0337-004 matte black	\$223 USD
A0337-005 black	\$223 USD





### 1392-XXX-0126 Corner Wall-Hung Sink 12" x 12" x 4" 8.2 lbs single-hole faucet setting; with overflow

1392-001-0126 white	\$157 USD
1392-014-0126 biscuit	\$173 USD
1392-002-0126 matte white	\$197 USD
1392-004-0126 matte black	\$197 USD
1392-005-0126 black	\$197 USD
1392-006-0126 matte gray	\$197 USD
1392-010-0126 sapphire blue	\$197 USD
1392-012-0126 orange	\$197 USD
1392-029-0126 matte ice blue	\$197 USD
1392-033-0126 matte mint green	\$197 USD





# 1418-XXX-0126 Wall-Hung Sink 14-3/4" x 9" x 4-1/2" 13.10 lbs single-hole faucet setting on left-side-facing; w/out overflow; may be set on counter or used with Piccolo wall-cabinet

1418-001-0126 white	\$146 USD
1418-014-0126 biscuit	\$161 USD
1418-002-0126 matte white	\$183 USD
1418-004-0126 matte black	\$183 USD
1418-005-0126 black	\$183 USD
1418-006-0126 matte gray	\$183 USD
1418-010-0126 sapphire blue	\$183 USD
1418-012-0126 orange	\$183 USD
1418-029-0126 matte ice blue	\$183 USD
1418-033-0126 matte mint green	\$183 USD



# 1419-XXX-0126 Wall-Hung Sink 14-3/4" x 9" x 4-1/2" 13.10 lbs single-hole faucet setting on right-side-facing; w/out overflow; may be set on counter or used with Piccolo wall-cabinet

1419-001-0126 white	\$146 USD
1419-014-0126 biscuit	\$161 USD
1419-002-0126 matte white	\$183 USD
1419-004-0126 matte black	\$183 USD
1419-005-0126 black	\$183 USD
1419-006-0126 matte gray	\$183 USD
1419-010-0126 sapphire blue	\$183 USD
1419-012-0126 orange	\$183 USD
1419-029-0126 matte ice blue	\$183 USD
1419-033-0126 matte mint green	\$183 USD



7020-XXXX-1418
Wall-Hung Cabinet Base
14-1/2"L x 9"D x 17-3/4"H 18 lbs
Sink sold separately, compatible with 1418-XXX-0126
sink only; height and weight is without sink; door is
hinged on the left

7020-0101-1418 white	\$407 USD
7020-2009-1418 anthracite	\$407 USD

7020-XXXX-1419
Wall-Hung Cabinet Base
14-1/2"L x 9"D x 17-3/4"H 18 lbs
Sink sold separately, compatible with 1419-XXX-0126
sink only; height and weight is without sink; door is
hinged on the right

7020-0101-1419 white	\$407 USD
7020-2009-1419 anthracite	\$407 USD



# **PARMA**

Gently curving fine fireclay sinks that can be wall-hung, counter set, or installed with metal console legs.



#### 1123-XXX-012X

Wall-Hung Sink

25-2/3" x 19-2/3" x 5" 47.02 lbs

single-hole faucet setting (end code-0126); 3-hole faucet setting (end code -0127); with overflow (not pictured); may be set on counter or used with metal console legs

1123-001-012X white	\$298 USD
1123-014-012X biscuit	\$328 USD
1123-002-012X matte white	\$373 USD
1123-004-012x matte black	\$373 USD
1123-005-012X black	\$373 USD
1123-010-012X sapphire blue	\$373 USD



#### 1122-XXX-0126

Wall-Hung Sink 19-2/3" x 19-2/3" x 5" 34.50 lbs

single-hole faucet setting; with overflow (not pictured); may be set on counter, NOT for use with metal console legs

1122-001-0126 white	\$168 USD
1122-014-0126 biscuit	\$185 USD
1122-002-0126 matte white	\$210 USD
1122-004-0126 matte black	\$210 USD
1122-005-0126 black	\$210 USD
1122-010-0126 sapphire blue	\$210 USD





## 1124-XXX-012X

Wall-Hung Sink

33-2/3" x 19-2/3" x 5" 58.07 lbs

single-hole faucet setting (end code -0126); 3-hole faucet setting (end code -0127); with overflow; may be set on counter or used with metal console legs

1124-001-012X white	\$384 USD
1124-014-012X biscuit	\$423 USD
1124-002-012X matte white	\$480 USD
1124-004-012X matte black	\$480 USD
1124-005-012X black	\$480 USD
1124-010-012X sapphire blue	\$480 USD



3930 0001 G - Matte Gold



\$1,082 USD



1384-XXX-0125 Undermount Sink 22" x 17-1/2" x 5-3/4" 17.86 lbs undermount bathroom sink with overflow (reversible)

	1384-001-0125 white	\$161 USD
	1384-014-0125 biscuit	\$178 USD
	1384-002-0125 matte white	\$202 USD
	1384-004-0125 matte black	\$202 USD
	1384-005-0125 black	\$202 USD
	1384-010-0125 sapphire blue	\$202 USD
1	1384-401-0125 platinum	\$388 USD
	1384-403-0125 matte gold	\$388 USD





BOCCHI Co. reserves the right to make changes to colors/finishes, dimensions and prices of the products at any time. Colors/finishes may look different in real life. Product must be seen for actual color/finish example.

# **RAVENNA**

Slim fine fireclay sinks that can be wallhung, recessed into counter, installed with metal console legs, or with select cabinet bases.





#### 1113-XXX-012X

Wall-Hung Sink

32" x 18-3/4" x 4" 44.71 lbs

single-hole faucet setting (end code -0126); 3-hole faucet setting (end code -0127); with overflow; may recessed into counter or used with metal console legs; NOT compatible with furniture base

1113-001-012X white	\$383 USD
1113-002-012X matte white	\$479 USD
1113-004-012X matte black	\$479 USD
1113-005-012X black	\$479 USD



### 1161-XXX-012X Wall-Hung Sink 24-1/2" x 19" x 4" 34.13 lbs

single-hole faucet setting (end code -0126); 3-hole faucet setting (end code -0127); with overflow; may recessed into counter or used with metal console legs; compatible with select furniture bases

600	1161-001-012X white	\$289 USD
		,
	1161-002-012X matte white	\$362 USD
	1161-004-012X matte black	\$362 USD
	1161-005-012X black	\$362 USD



### 1105-XXX-012X

Wall-Hung Sink 40-1/2" x 18-3/4" x 4" 57.67 lbs single-hole faucet setting (end code -0126); 3-hole faucet setting (end code -0127); with overflow; may recessed into

(end code -0127); with overflow; may recessed into counter or used with metal console legs; compatible with select furniture bases

1105-001-012X white	\$459 USD
1105-002-012X matte white	\$574 USD
1105-004-012X matte black	\$574 USD
1105-005-012X black	\$574 USD



**1111-XXX-0132**Wall-Hung Sink
48" x 18-3/4" x 4" 68.54 lbs

double basin each with a single-hole faucet setting; with overflow (not pictured); may recessed into counter or used with metal console legs; NOT compatible with furniture base

1111-001-0132 white	\$660 USD
1111-002-0132 matte white	\$825 USD
1111-004-0132 matte black	\$825 USD
1111-005-0132 black	\$825 USD



\$1,082 USD

3930 0001 XX Metal Console Leg Base 31" tall 12.5 lbs compatible Ravenna 1105, 1111, 1113 and 1161 sinks

3930 0001 G - Matte Gold

3930 0001 S - Satin Nickel	\$721	USD
3930 0001 F - Matte Black	\$794	USD





#### 7019-XXXX-1105

Wall-Hung Cabinet Base
39-1/2"L x 18-1/2"D x 17-1/4"H 89 lbs
Sink sold separately, compatible with 1105-xxx-012x sinks only;
height and weight is without sink; drawers feature drain guides
and soft close glides



7019-0109-1105 white 7019-2017-1105 anthracite \$1,131 USD \$1,131 USD

#### 7019-XXXX-1161

Wall-Hung Cabinet Base 23-3/4"L x 18-1/2"D x 13-3/4"H 38 lbs Sink sold separately, compatible with 1161-xxx-012x sinks only; height and weight is without sink; drawers feature drain guides and soft close glides



7019-0101-1161 white

\$871 USD

7019-2009-1161 anthracite \$871 USD





# **SCALA**

Rectangular fine fireclay sinks with undermount installation that add sophistication to any bathroom.



1006-XXX-0125 Undermount Sink 21-1/2" x 16" x 7-1/4" 21.32 lbs undermount bathroom sink with overflow



	1006-001-0125 white	\$161 USE
	1006-014-0125 biscuit	\$178 USD
	1006-002-0125 matte white	\$202 USD
	1006-004-0125 matte black	\$202 USD
	1006-005-0125 black	\$202 USD
	1006-010-0125 sapphire blue	\$202 USD
-	1006-401-0125 platinum	\$312 USD
	1006-403-0125 matte gold	\$312 USD



# **SCALA ARCH**

Elegant fine fireclay sinks that can be wall-hung, counter set, installed with metal console legs, or with cabinet base.





### 1076-XXX-0126

Wall-Hung Sink 19" x 19" x 4" 36.24 lbs

single-hole faucet setting; with overflow; may be set on counter or used with metal console legs; NOT compatible with furniture base

1076-001-0126 white	\$221 USD
1076-014-0126 biscuit	\$244 USD
1076-002-0126 matte white	\$277 USD
1076-004-0126 matte black	\$277 USD
1076-005-0126 black	\$277 USD
1076-006-0126 matte gray	\$277 USD
1076-010-0126 sapphire blue	\$277 USD
1076-012-0126 orange	\$277 USD
1076-029-0126 matte ice blue	\$277 USD
1076-033-0126 matte mint green	\$277 USD



#### 1077-XXX-012X

Wall-Hung Sink 23-3/4" x 19" x 4" 41.09 lbs

single-hole faucet setting (end code -0126); 3-hole faucet setting (end code -0127); with overflow; may be set on counter or used with metal console legs; NOT compatible with furniture base

1077-001-012X white	\$271 USD
1077-014-012X biscuit	\$299 USD
1077-002-012X matte white	\$339 USD
1077-004-012X matte black	\$339 USD
1077-005-012X black	\$339 USD
1077-006-012X matte gray	\$339 USD
1077-010-012X sapphire blue	\$339 USD
1077-012-012X orange	\$339 USD
1077-029-012X matte ice blue	\$339 USD
1077-033-012X matte mint green	\$339 USD



# **1078-XXX-012X**Wall-Hung Sink 31-1/2" x 19" x 4" 51.92 lbs

single-hole faucet setting (end code -0126); 3-hole faucet setting (end code -0127); with overflow; may be set on counter or used with metal console legs; NOT compatible with furniture base

1078-001-012x white	\$321 USD
1078-014-012x biscuit	\$354 USD
1078-002-012x matte white	\$402 USD
1078-004-012x matte black	\$402 USD
1078-005-012x black	\$402 USD
1078-006-012x matte gray	\$402 USD
1078-010-012x sapphire blue	\$402 USD
1078-012-012x orange	\$402 USD
1078-029-012x matte ice blue	\$402 USD
1078-033-012x matte mint green	\$402 USD



# 7006-XXXX-1077

Wall-Hung Cabinet Base 23-3/4"L x 18-1/2"D x 11-3/4"H 38 lbs Sink sold separately, compatible with 1077-xxx 012x sinks

only; height and weight is without sink; drawers feature drain guides and soft close glides

7006-0106-1077 white	\$773 USD
7006-2008-1077 anthracite	\$773 USD



#### 3930 0001 XX

Metal Console Leg Base 31" tall 12.5 lbs

Compatible with Scala Arch 1076, 1077, 1078, and 1079 sinks

	3930 0001 S - Satin Nickel	\$721	USD
	3930 0001 F - Matte Black	\$794	USD
-	3930 0001 G - Matte Gold	\$1,082	USD



#### 1079-XXX-012X Wall-Hung Sink

40" x 19" x 4" 76.99 lbs

single-hole faucet setting (end code -0126); 3-hole faucet setting (end code -0127); with overflow; may be set on counter or used with metal console legs; may be used with furniture base

1079-001-012x white	\$440 USD
1079-014-012x biscuit	\$484 USD
1079-002-012x matte white	\$550 USD
1079-004-012x matte black	\$550 USD
1079-005-012x black	\$550 USD
1079-006-012x matte gray	\$550 USD
1079-010-012x sapphire blue	\$550 USD
1079-012-012x orange	\$550 USD
1079-029-012x matte ice blue	\$550 USD
1079-033-012x matte mint green	\$550 USD



## 7006-XXXX-1079

Wall-Hung Cabinet Base 38-3/4"L x 18-1/2"D x 16-1/2"H 89 lbs

Sink sold separately, compatible with 1079-xxx-012x sinks only; height and weight is without sink; drawers feature drain guides and soft close glides; anthracite has a stainless steel face on top drawer

7006-0122-1079 white	\$1,131 USD
7006-0824-1079 anthracite	\$1,131 USD



# SOTTILE

Unique line of fine fireclay vessel sinks with elegantly arching sides.



### 1470-XXX-0126

Vessel Sink

12" x 9" x 5" 9.2 lbs

single-hole faucet setting; without overflow; optional color-matched drain & cover sold separately

1470-001-0126 white	\$146 USD
1470-014-0126 biscuit	\$161 USD
1470-002-0126 matte white	\$183 USD
1470-004-0126 matte black	\$183 USD
1470-005-0126 black	\$183 USD
1470-006-0126 matte gray	\$183 USD
1470-010-0126 sapphire blue	\$183 USD
1470-012-0126 orange	\$183 USD
1470-029-0126 matte ice blue	\$183 USD
1470-033-0126 matte mint green	\$183 USD
1470-401-0126 platinum	\$292 USD
1470-403-0126 matte gold	\$292 USD



#### 1219-XXX

Pop-Up Drain and Color-matched Cover compatible with standard USA drain sizes; cover is actual color-matched fireclay; sold separately; fits all Sottile vessels

1219-001 white	\$70 USD
1219-014 biscuit	\$70 USD
1219-002 matte white	\$70 USD
1219-004 matte black	\$70 USD
1219-005 black	\$70 USD
1219-006 matte gray	\$70 USD





#### 1471-XXX-0125

Vessel Sink Ø 10.24" x 4.72" 5 lbs

without overflow; optional color-matched drain & cover sold separately

1471-001-0125 white \$146 USD 1471-014-0125 biscuit \$161 USD 1471-002-0125 matte white \$183 USD 1471-004-0125 matte black \$183 USD 1471-005-0125 black \$183 USD 1471-006-0125 matte gray \$183 USD 1471-010-0125 sapphire blue \$183 USD 1471-012-0125 orange \$183 USD 1471-029-0125 matte ice blue \$183 USD 1471-033-0125 matte mint green \$183 USD 1471-401-0125 platinum \$292 USD 1471-403-0125 matte gold \$292 USD

	1219-010 sapphire blue	\$70 USD
	1219-012 orange	\$70 USD
	1219-029 matte ice blue	\$70 USD
	1219-033 matte mint green	\$70 USD
4	1219-401 platinum	\$70 USD
	1219-403 matte gold	\$70 USD





#### 1476-XXX-0125

Vessel Sink

21-1/2" x 15" x 5" 27.00 lbs

without overflow, optional color-matched drain & cover sold separately

1476-001-0125 white	\$541	USD
1476-014-0125 biscuit	\$596	USD
1476-002-0125 matte white	\$677	USD
1476-004-0125 matte black	\$677	USD
1476-005-0125 black	\$677	USD
1476-006-0125 matte gray	\$677	USD
1476-010-0125 sapphire blue	\$677	USD
1476-012-0125 orange	\$677	USD
1476-029-0125 matte ice blue	\$677	USD
1476-033-0125 matte mint green	\$677	USD
1476-401-0125 platinum	\$1,082	2 USD
1476-403-0125 matte gold	\$1,082	2 USD



#### 1477-XXX-0125

Vessel Sink

15-1/4" x 15" x 5" 21.51 lbs

without overflow; optional color-matched drain & cover sold separately

1477-001-0125 white	\$541	USD
1477-014-0125 biscuit	\$596	USD
1477-002-0125 matte white	\$677	USD
1477-004-0125 matte black	\$677	USD
1477-005-0125 black	\$677	USD
1477-006-0125 matte gray	\$677	USD
1477-010-0125 sapphire blue	\$677	USD
1477-012-0125 orange	\$677	USD
1477-029-0125 matte ice blue	\$677	USD
1477-033-0125 matte mint green	\$677	USD
1477-401-0125 platinum	\$1,082	USD
1477-403-0125 matte gold	\$1,082	USD



#### 1478-XXX-0125

Vessel Sink

ø 15" x 5" 17.09 lbs

without overflow; optional color-matched drain & cover sold separately

1478-001-0125 white	\$433 USD
1478-014-0125 biscuit	\$477 USD
1478-002-0125 matte white	\$542 USD
1478-004-0125 matte black	\$542 USD
1478-005-0125 black	\$542 USD
1478-006-0125 matte gray	\$542 USD
1478-010-0125 sapphire blue	\$542 USD
1478-012-0125 orange	\$542 USD
1478-029-0125 matte ice blue	\$542 USD
1478-033-0125 matte mint green	\$542 USD
1478-401-0125 platinum	\$866 USD
1478-403-0125 matte gold	\$866 USD



#### 1479-XXX-0126

Vessel Sink

23-1/2" x 15" x 4-1/2" 24.47 lbs

single-hole faucet setting; with overflow; optional color-matched drain & cover sold separately (reversible)

1479-001-0126 white	\$481 USD
1479-014-0126 biscuit	\$530 USD
1479-002-0126 matte white	\$602 USD
1479-004-0126 matte black	\$602 USD
1479-005-0126 black	\$602 USD
1479-006-0126 matte gray	\$602 USD
1479-010-0126 sapphire blue	\$602 USD
1479-012-0126 orange	\$602 USD
1479-029-0126 matte ice blue	\$602 USD
1479-033-0126 matte mint green	\$602 USD
1479-401-0126 platinum	\$962 USD
1479-403-0126 matte gold	\$962 USD





#### 1494-XXX-0125

Vessel Sink Ø 15" x 5" 8.3 lbs without overflow; optional color-matched drain & cover sold separately

1494-001-0125 white	\$433 USD
1494-014-0125 biscuit	\$477 USD
1494-002-0125 matte white	\$542 USD
1494-004-0125 matte black	\$542 USD
1494-005-0125 black	\$542 USD
1494-006-0125 matte gray	\$542 USD
1494-010-0125 sapphire blue	\$542 USD
1494-012-0125 orange	\$542 USD
1494-029-0125 matte ice blue	\$542 USD
1494-033-0125 matte mint green	\$542 USD
1494-401-0125 platinum	\$866 USD
1494-403-0125 matte gold	\$866 USD



#### 1598-XXX-0126

Vessel Sink 18" x 18" x 4.5" 18.7 lbs single-hole faucet setting; without overflow; optional color-matched drain & cover sold separately

1598-001-0126 white	\$258 USD
1598-014-0126 biscuit	\$284 USD
1598-002-0126 matte white	\$323 USD
1598-004-0126 matte black	\$323 USD
1598-005-0126 black	\$323 USD
1598-006-0126 matte gray	\$323 USD
1598-010-0126 sapphire blue	\$323 USD
1598-012-0126 orange	\$323 USD
1598-029-0126 matte ice blue	\$323 USD
1598-033-0126 matte mint green	\$323 USD
1598-401-0126 platinum	\$516 USD
1598-403-0126 matte gold	\$516 USD



#### 1521-XXX-0125

Vessel Sink 22" x 14" x 4.5" 14.5 lbs

without overflow; optional color-matched drain & cover sold separately

1521-001-0125 white	\$541	USD
1521-014-0125 biscuit	\$596	USD
1521-002-0125 matte white	\$677	' USD
1521-004-0125 matte black	\$677	' USD
1521-005-0125 black	\$677	' USD
1521-006-0125 matte gray	\$677	' USD
1521-010-0125 sapphire blue	\$677	' USD
1521-012-0125 orange	\$677	' USD
1521-029-0125 matte ice blue	\$677	' USD
1521-033-0125 matte mint green	\$677	' USD
1521-401-0125 platinum	\$1,0	82 USD
1521-403-0125 matte gold	\$1,0	82 USD



#### 1599-XXX-0126

Vessel Sink Ø 18" x 4.5" 8.4 lbs

single-hole faucet setting; without overflow; optional color-matched drain & cover sold separately

1599-001-0126 white	\$258 USD
1599-014-0126 biscuit	\$284 USD
1599-002-0126 matte white	\$323 USD
1599-004-0126 matte black	\$323 USD
1599-005-0126 black	\$323 USD
1599-006-0126 matte gray	\$323 USD
1599-010-0126 sapphire blue	\$323 USD
1599-012-0126 orange	\$323 USD
1599-029-0126 matte ice blue	\$323 USD
1599-033-0126 matte mint green	\$323 USD
1599-401-0126 platinum	\$516 USD
1599-403-0126 matte gold	\$516 USD



1600-XXX-0126 Vessel Sink 24" x 18" x 4.5" 16.5 lbs single-hole faucet setting; without overflow; optional colormatched drain & cover sold separately

1600-001-0126 white	\$481 USD
1600-014-0126 biscuit	\$530 USD
1600-002-0126 matte white	\$602 USD
1600-004-0126 matte black	\$602 USD
1600-005-0126 black	\$602 USD
1600-006-0126 matte gray	\$602 USD
1600-010-0126 sapphire blue	\$602 USD
1600-012-0126 orange	\$602 USD
1600-029-0126 matte ice blue	\$602 USD
1600-033-0126 matte mint gre	en \$602 USD
1600-401-0126 platinum	\$962 USD
1600-403-0126 matte gold	\$962 USD



#### **TAORMINA**

Classically styled fine fireclay sinks with pedestal and trap covers bases. May also be set into the counter.





### 1007-XXX-012X Pedestal Sink Top 26" x 19" x 32" (with pedestal base) 37.79 lbs single-hole faucet setting (end code -0126); 3-hole faucet setting (end code -0127); with overflow; may be recessed into counter or used with Taormina trap cover or pedestal bases

1007-001-012X white	\$243 USD
1007-014-012X biscuit	\$268 USD
1007-002-012X matte white	\$305 USD



### 1002-XXX-0320 Pedestal Base 27-1/4" Tall 22.92 lbs pedestal base hides drain pipes; compatible with 1007-XXX-012X and 1008-XXX-012X Taormina sink tops only

1002-001-0320 white	\$153 USD
1002-014-0320 biscuit	\$168 USD
1002-002-0320 matte white	\$192 USD



#### 1008-XXX-012X

Pedestal Sink Top

33-1/2" x 19" x  $\dot{3}$ 2" (with pedestal base) 49.60 lbs single-hole faucet setting (end code -0126); 3-hole faucet setting (end code -0127); with overflow; may be recessed into counter or used with Taormina trap cover or pedestal bases

-		
	1008-001-012X white	\$314 USD
	1008-014-012X biscuit	\$346 USD
	1008-002-012X matte white	\$393 USD



#### 1003-XXX-0338

**Trap Cover** 

14-1/4" Tall 17.35 lbs

wall-hung trap cover hides drain pipes, allows for flexible height placement of sink; compatible with 1007-XXX-012X and 1008-XXX-012X Taormina sink tops only

1003-001-0338 white	\$137 USD
1003-014-0338 biscuit	\$147 USD
1003-002-0338 matte white	\$167 USD



#### **VENEZIA**

Classic fine fireclay vessel sinks in an array of unique colors and finishes.



#### 1120-XXX-0125

Vessel Sink Ø 15.75" x 4" 10.71 lbs without overflow; optional color-matched drain & cover sold separately

1120-001-0125 white	\$332 USD
1120-014-0125 biscuit	\$366 USD
1120-002-0125 matte white	\$415 USD
1120-004-0125 matte black	\$415 USD
1120-005-0125 black	\$415 USD
1120-006-0125 matte gray	\$415 USD




1120-010-0125 sapphire blue	\$415 USD
1120-012-0125 orange	\$415 USD
1120-029-0125 matte ice blue	\$415 USD
1120-033-0125 matte mint green	\$415 USD
1120-401-0125 platinum	\$664 USD
1120-403-0125 matte gold	\$664 USD



#### 1219-XXX

Pop-Up Drain and Color-matched Cover compatible with standard USA drain sizes; cover is actual color-matched ireclay; sold separately; its all Venezia vessels

	1219-001 white	\$70	USD
	1219-014 biscuit	\$70	USD
	1219-002 matte white	\$70	USD
	1219-004 matte black	\$70	USD
	1219-005 black	\$70	USD
	1219-006 matte gray	\$70	USD
	1219-010 sapphire blue	\$70	USD
	1219-012 orange	\$70	USD
	1219-029 matte ice blue	\$70	USD
	1219-033 matte mint green	\$70	USD
	1219-401 platinum	\$70	USD
	1219-403 matte gold	\$70	USD



#### **VETTORE**

Sleek and modern wall-hung toilet with rimless design and minimalist seat.





#### 1416-XXX-0129

Wall-Hung Toilet Bowl 14-1/4" x 21.5" x adjustable height 60.08 lbs

vitreous china; use with A0330-XXX seat only; in-wall tank sold separately compatible with standard and flush models

1416-001-0129 white	\$427 USD
1416-014-0129 biscuit	\$470 USD
1416-002-0129 matte white	\$534 USD
1416-004-0129 matte black	\$534 USD
1416-005-0129 black	\$534 USD



#### A0330-XXX

Soft-Close Toilet Seat Ultra-slim with rounded front, 5 lbs compatible with 1416-XXX-0129 toilet only

A033	30-001 white	\$178	USD
A033	30-014 biscuit	\$196	USD
A033	30-002 matte white	\$223	USD
A033	30-004 matte black	\$223	USD
A033	30-005 black	\$223	USD



## BATHROOM COMFORT & CARE



#### **Warm Touch**

Soft-Touch surfaces stay looking warm to the touch and resist the coolness of metal



#### **Hygienic**

Soft-Touch surfaces stay deter the growth of bacteria and mildew




#### **Superior grip**

Soft-Touch surfaces provide a non-slip surface even when wet



#### No Rust/No Scratch

Soft-Touch surfaces resist scratching and rusting to stay looking like new



#### **GRAB BARS**

Made of seamless grade 304 stainless steel with hidden flange caps. Available in unique Soft-Touch finish and colors.







#### TBXX-XXX-1210

Swing-Up Grab Bar w/ Locking Mechanism 29-1/2" 5-7/8" 8.6 lbs

Features a locking mechanism to secure bar in the up position; White, Black and Orange colors feature unique Soft-Touch technology that stays warm to the touch

TBST-001-1210 white	\$160 USD
TBST-005-1210 black	\$160 USD
TBST-012-1210 orange	\$160 USD
TBPC-101-1210 stainless steel	\$167 USD

#### **SHOWER SEATS**

Easy to clean phenolic shower seats fold up and away to save space. Capable of supporting up to 440 pounds.





TBDO-101-XXXX
Phenolic Folding Shower Seat
17-3/4" x 17-1/2" 13.45 lbs
Phenolic material is easy to clean and water and mildew
resistant; stainless steel framing with hidden flange caps; folds
up to save space when needed; supports up to 440 lbs



TBDO-101-1004 white TBDO-101-1005 oak

\$303 USD \$303 USD

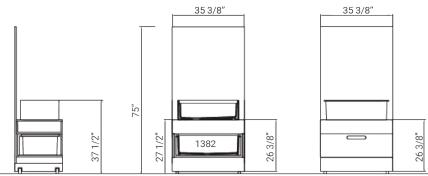


## **BOCCHI.**KITCHEN DISPLAY UNITS









The top of the display unit has enough space to hold a 36" sink, and is on easy rolling casters with locking cability and anti-tip.

BOCCHI Kitchen Sink Display Units are made of solid wood construction. The **units** include both a printed panel at the back of the unit displaying a BOCCHI sink, and a drawer featuring an already-installed Sotto 32" undermount single bowl fireclay sink (1362-001-0120). The top of the display unit has enough space to hold a 36" sink, and is on easy rolling casters with locking cability and anti-tip. One apron-front sink of your choice may be selected for the top display and will receive an extra 50% off standard multiplier rates. The unit is shipped in a custom crate to ensure safe delivery.

A02-1362 DIsplay Unit Wholesale Cost: \$600.00 NET (includes stand, undermount sink & shipping)

BOCCHI Faucet Display Units are made of solid wood construction and are pre-drilled to hold 5 faucets with easy lift-off tops for quick installation. Purchase of the display unit includes one each: Maggiore 2.0, Livenza 2.0, Lugano 2.0, Tronto 2.0 and Belsena 2.0 faucets (a full range of BOCCHI finishes including Chrome, Stainless Steel, Brushed Gold and Matte Black will be represented). Each unit is shipped in a custom crate to ensure safe delivery.

Faucet Display Unit Wholesale Cost: \$600.00 NET (includes stand, 5 faucets & shipping)

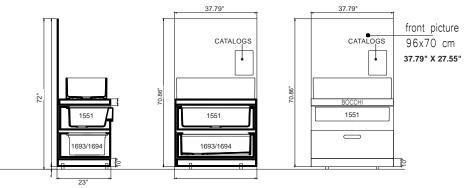


Show More / Save More: Showrooms with at least 3 kitchen or bathroom displays (either on a BOCCHI display unit, or installed in a custom display or vignette) may receive a FREE faucet tower display. Also, any showroom displaying a kitchen sink may select a free BOCCHI faucet, of their choice, to be displayed with the sink. Sinks not part of a display unit will be billed at the standard display discounts.

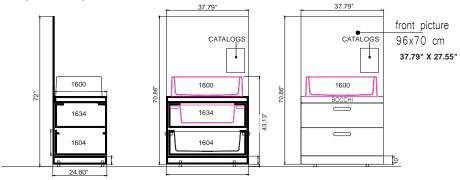
#### BOCCHI **KITCHEN DISPLAY UNITS NEW GENERATION**

Introducing BOCCHI's new and enhanced display units, designed to offer an immersive showcase of the unparalleled functionality, diverse installation styles, and exceptional durability and quality inherent in our fireclay and granite kitchen sink collections.

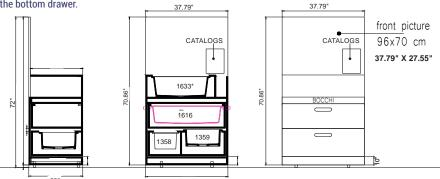
Showcase the wide-range of BOCCHI kitchen sinks with their various installation types, features and colors. Units are built of solid-wood and feature anti-tip, easy rolling casters and easy-glide drawers.



C-01 Fireclay Display Unit: Fits 3 sinks, you choose your colors... A) choose an apron sink of your choice for the top; B) a Nuova Pro short-front apron sink (1551); and C) a showroom exclusive Sotto Step-Rim undermount (1693 or 1694).



C-02 Granite Display Unit: Fits 3 sinks, you choose your colors... A) Arona Granite Apron Sink (1600) on the top (or a fireclay apron of your choice); B) Campino Uno (1634) in the center drawer; and C) larger Campino Uno (1604) in the bottom drawer.



C-03 Baveno Display Unit: Fits 4 sinks, you choose your colors... A) Baveno Hide-Away (1633) and Move or Move+ faucet of your choice; B) Baveno Lux Hide-Away (1616) in the center; and C) one each of the Sotto bar sinks (1358 and 1359) \*Top sink (1633) may be replaced with the larger 1695 Baveno sinks on request, subject to availability







#### **DECO BALLS**

Introducing BOCCHI Deco Balls: a sophisticated fusion of artistry and exclusivity. Adorned in BOCCHI's signature colors, these Deco Balls are hand-crafted by expert artisans.

Designed exclusively for display purposes, each orb serves as a captivating objet d'art, enhancing any space with their timeless elegance. The exclusive BOCCHI palette ensures a unique touch and harmonious blend of luxury and style. Let the exclusive BOCCHI colors redefine your display experience with these elegantly hand-crafted pieces.



1264-XXX Large Deco Ball 15.7 ø inches

\$100 USD (all colors)

1297-XXX Small Deco Ball 5.9 ø inches

\$70 USD (all colors)

1263-XXX Petite Deco Bal 3.9 ø inches

\$45 USD (all colors)

#### **Available Colors**

001 white
014 biscuit
002 matte white
004 matte black
005 black
006 matte gray

010 sapphire blue
012 orange
029 matte ice blue
033 matte mint green
401 platinum
403 matte gold



#### TERMS & CONDITIONS OF SALE

Any BOCCHI price list is not an offer to sell to any company who possesses it, nor to anyone else, at the prices shown, BOCCHI reserves the right to accept or decline any order. Prices apply to BOCCHI (seller) plumbing products shown on-line at www.bocchiusa.com and in BOCCHI's product catalogs and other product literature. The prices in this price list supersede previous price lists and quotations, and are subject to change without notice. All prices are in U.S. dollars. These prices do not include freight or shipping to the customer.

TERMS & CONDITIONS OF SALE: The terms and conditions of sale set forth in the BOCCHI order confirmation or BOCCHI invoice shall constitute the entire agreement between Seller and Buyer with respect to the subject matter and supersedes all prior agreements, negotiations, understandings, representations and warranties, whether written, oral or otherwise, and may not be modified except in writing signed by the parties. For greater certainty, the language of any document used by Buyer to communicate its order of goods and terms or conditions that could be implied on the basis of trade custom, business efficacy or otherwise are expressly excluded. All proposals, negotiations, and purchase orders, if any, will be superseded by the BOCCHI sales order confirmation or BOCCHI invoice.

PRICES: All prices in the price list shall be superseded by Seller's prices in effect at the time of order entry, unless Seller has given a firm quotation in writing, and Buyer has given an order and the goods are released for shipment within the time periods specified in the quotation. Prices are (Incoterms 2000) ExWorks (origin) loaded unless otherwise noted. With respect to shipments for destinations outside of the United States, title to the goods remains with the Seller until such goods are discharged from the carrier to the Buyer in the destination country. Any freight charge related to a shipment to a Buyer will be invoiced by the freight company directly to the Buyer. Freight allowance, if any, is subject to Seller's then current freight terms. All prices listed and payments are to be in U.S. dollars.

CREDIT APPROVAL: Acceptance of orders, shipments, and deliveries shall at times be subject to the approval of the Sellers Credit Department, BOCCHI, Alpharetta, GA USA. Seller may at any time decline an order or decline to make any shipment or delivery except upon receipt of payment, or security, or upon terms and conditions satisfactory to BOCCHI. Seller reserves the right to ship C.O.D. or C.I.A.

TERMS OF PAYMENT: NET 30 from invoice date. A delinquency charge equal to the greater 18% per annum or the prime rate plus 1% as stated by Citibank USA (but in no event in excess of the maximum amount permitted by law), computed on the unpaid balance shall be paid on all accounts not paid in full when due. Interest shall be paid with Buyer's next remittance. In addition to the late payment charges, Buyer agrees to pay any and all collection costs, including reasonable attorney fees, incurred by Seller in collecting balances not paid within terms. Payments made by credit card are subject to 3% processing fee based on the net charged amount.

TAXES: Any taxes which Seller may be required to pay or collect, under any existing or future law, upon or with respect to the sale, delivery, storage, processing, use or consumption of any of the material conveyed, including taxes upon or measured by the receipts from the sale thereof, shall be fore the account of the Buyer, who shall promptly pay the amount thereof to Seller upon demand. Where taxes do not apply upon sale or resale, Buyer shall provide Seller with appropriate exemption certificates, prior to the sale.

DESIGN CHANGES: Seller reserves the right to make revisions without notice in the design of its products or in their packaging.

**DELAY:** If any shipping dates have been specified, they are approximate and Seller shall not be bound thereby, but every effort will be made to ship in accordance with them. All shipments are subject to contingencies of manufacturer and other causes beyond Seller's control such as fires, strikes, delays in transportation, or governmental regulations.

CANCELLATION: Orders for modified, special order, certain colors or custom product, as well as those not listed in current price lists, may not be canceled or returned. Orders for all other product in current price list may be canceled if approved by BOCCHI and prior to shipment.

BUYER'S REMEDIES: If the goods furnished to the Buyer shall fail to conform to the contract or to any warranty, Seller shall replace such non-conforming goods at the original destination and shall furnish instructions for their disposition, provided Seller is notified of such non-conformity or defect within 60 days of shipment. The Buyer's exclusive and sole remedy on account or in respect of any breach of contract, or to any warranty, shall be to secure replacement thereof as aforesaid. Seller shall not be liable whether in contact or in Tort or under any other legal theory for loss of revenue, use or profit or for the cost of any labor expended on any such goods or for any special, incidental or consequential damages to anyone by reason of any breach of this contract or of any warranty.

WARRANTY: Seller's applicable respective limited warranty for the product in effect at the time of shipment shall apply. Buyer covenants and agrees that it will not remove any warranty, label, warning, tag, instruction, or manual from the goods and will ensure that all warranties, labels, warnings, tags, instructions, and manuals supplied with the goods or by Seller will be passed on to the ultimate user. The warranty supplied with the goods is Seller's sole and exclusive warranty. Except to the extent prohibited by applicable law, ANY IMPLIED WARRANTIES, INCLUDING WITHOUT LIMITATION MERCHANTABILITY AND FITNESS FOR A PARTICULAR PURPOSE ARE EXCLUDED FROM THIS CONTRACT AND SELLER AND ANY DISTRIBUTOR DISCLAIM ALL LIABILITY FOR SPECIAL, INCIDENTAL, OR CONSEQUENTIAL DAMAGES.

DAMAGE IN TRANSIT/STORAGE: Every reasonable precaution is taken against breakage or other damage in transit. As all goods are shipped (Incoterms 2000) ExWorks (origin) loaded unless otherwise noted. Seller's risk of loss ceases at the time goods are placed at Buyer's disposal. Claims against carriers are to be filed by the Buyer. It is the Buyer's responsibility to inspect products upon delivery for transit damage and/or shortage. If damage or shortage is detected, it should be duly noted on the bill of lading before signing for merchandise. An inspection report should be requested by the Buyer of the carrier, followed by a settlement claim to the carrier.

CHOICE OF LAW: Except as expressly provided herein, the contract is subject to all the provisions of the Uniform Commercial Code of the state of Seller's principal place of business without variation, exclusion or limitation as effective and in force on the contract date. The United Nations Convention on Contracts for the international Sales of Goods ("CISG") shall not apply. Seller hereby elects to opt out of the CISG.

INVOICE MINIMUM: An order for items included in this price list where the invoice price aggregate is less than \$50 net for products will be billed at \$50 net.

**RETURNED MERCHANDISE:** Merchandise which has been shipped according to Buyer's specifications cannot be returned for credit without prior written approval by Seller fully establishing the basis for the credit. Credit will be issued only for items which are found by Seller to be of standard manufacture and in salable condition. Return shipment is at Buyer's expense and risk. Buyer must prepay freight and will incur up to a 25% restocking charge when no manufacturing defects or errors are involved.

SHIPPING WEIGHTS: Shipping weights are approximate and are not guaranteed, buy are shown for customer convenience.

**ELECTRONIC DATA INTERCHANGE (EDI):** The terms and conditions for EDI transactions shall be the same as set forth herein. Each party shall, at its own expense, provide and maintain the equipment, software, services, and testing necessary to effectively and reliably transmit and receive documents. No document shall give rise to any obligation until it is accessible and able to be read by the receiving party at its computer.

There Terms of Conditions of Sale are subject to change without notice.

# **WARRANTY & CARE**

#### THANK YOU FOR CHOOSING BOCCHI

Thank you for choosing BOCCHI. By doing so, you will enjoy the outstanding quality and durability of your new BOCCHI product for many years to come. All information in this guide is based upon the latest product information at the time of publication. At BOCCHI, we strive to fulfill our mission of improving the level of luxurious living for each person who is touched by our products and services. We reserve the right to make changes in product characteristics, packaging, or availability at any time without notice.

Please take a few minutes to review this guide. Pay special attention to the care and cleaning instructions.

Proof of purchase (original sales receipt) must be provided to BOCCHI with all warranty claims from a valid BOCCHI vendor. BOCCHI is not responsible for labor charges, installation, or other incidental or consequential costs. In no event shall the liability of BOCCHI exceed the purchase price of the product.

#### FIRECLAY, VITREOUS CHINA and GRANITE KITCHEN AND BATHROOM FIXTURES LIFETIME LIMITED WARRANTY

BOCCHI warrants its fireclay fixtures, sinks, vitreous china toilet bowls, and granite sinks to be free of defects in material and workmanship during normal residential use for as long as the original consumer purchaser owns their home. Gloss reduction, scratching, staining, and acid or alkaline etching of the finish over time due to use, cleaning practices or water or atmospheric conditions are normal wear and tear. This warranty applies only to BOCCHI fireclay fixtures, sinks, vitreous china toilet bowls and granite sinks installed in the United States of America or Canada (North America). If a defect is found in normal residential use, BOCCHI will, at its election, repair, replace or make appropriate adjustment. Damage caused by accident, misuse, or abuse, such as cracks, chips and scratches after installation, is not covered by this warranty. Improper care and cleaning will void the warranty.

If the fireclay fixture, sink, vitreous china toilet bowl, or granite sink is used commercially, or

is installed outside of North America, BOCCHI warrants the product to be free from defects in material and workmanship for one (1) year from the date the product is installed, with all other terms of this warranty applying except duration. All other components other than the fireclay, vitreous china or granite carry BOCCHI's one-year limited warranty unless otherwise specified.

#### KITCHEN FAUCETS LIFETIME LIMITED WARRANTY

BOCCHI warrants all aspects of their faucets to be free of defects in material and workmanship during normal residential use for as long as the original consumer purchaser owns their home. This warranty applies only to BOCCHI faucets installed in North America. If a defect is found in normal residential use, BOCCHI will, at its election, repair, provide a replacement part or product, or make appropriate adjustment. Damage to a product caused by accident, misuse, or abuse is not covered by this warranty.\*

If the faucet is used commercially, or is installed outside of North America, BOCCHI warrants the faucet to be free from defects in material and workmanship for one (1) year from the date the product is installed, under BOCCHI's standard oneyear limited warranty.

#### KITCHEN SINK & FAUCET ACCESSORIES, GRAB BARS AND SHOWER SEATS **ONE-YEAR LIMITED WARRANTY**

BOCCHI warrants all aspects of the fixture, accessories such as cutting boards, colanders, drain covers, soap dispensers, grab bars, shower seats and other kitchen or bathroom accessories and workstation products ("Accessories") to be free of defects in material and workmanship during normal residential use for one year so long as the original consumer purchaser owns their home. This warranty applies only to BOCCHI Accessories installed in North America. If a defect is found in normal residential use, BOCCHI will, at its election, repair, provide a replacement part or product, or make appropriate adjustment. Damage to a

product caused by accident, misuse, or abuse is not covered by this warranty. Improper care and cleaning will void the warranty.\*

If the Accessory is used commercially, or is installed outside of North America, BOCCHI warrants the Accessory to be free from defects in material and workmanship for one (1) year from the date the product is installed, under BOCCHI standard one-year limited warranty.

--

\*DO NOT USE cleaners containing abrasive cleansers, ammonia, bleach, acids, waxes, alcohol, solvents or other products not recommended for chrome or stainless steel. This will void the warranty. DO NOT use drain unblocking products that involve filling sinks with chemicals.

#### THREE-YEAR LIMITED WARRANTY

BOCCHI warrants all aspects of their furniture to be free of defects in material and workmanship during normal residential use for three (3) years so long as the original consumer purchaser owns their home. This warranty applies only to BOCCHI bathroom furniture installed in North America. If a defect is found in normal residential use, BOCCHI will, at its election, repair, provide a replacement part or product, or make appropriate adjustment. Damage to a product caused by accident, misuse, or abuse is not covered by this warranty. Improper care and cleaning will void the warranty. \* If the furniture is used to commercially, or is installed outside of North America, BOCCHI warrants the Furniture to be free from defects in material and workmanship for three (3) years from the date the product is installed, under BOCCHI standard 3-year limited warranty. **BOCCHI AND/OR SELLER ARE PROVIDING THIS** WARRANTY IN LIEU OF ALL OTHER WARRANTIES, EXPRESSED OR IMPLIED, INCLUDING BUT NOT LIMITED TO THE IMPLIED WARRANTIES OF MERCHANTABILITY AND FITNESS FOR A PARTICULAR PURPOSE. BOCCHI AND/OR SELLER DISCLAIM ANY LIABILITY FOR SPECIAL, INCIDENTAL OR CONSEQUENTIAL DAMAGES.

Some states/provinces do not allow limitations on how long an implied warranty lasts, or the exclusion or limitation of special, incidental or consequential damages, so these limitations and exclusions may not apply to you. This warranty gives you specific legal rights. You may also have other rights which vary from state/province to state/province. This warranty is to the original consumer purchaser only, and excludes product damage due to installation error, product abuse, or product misuse, whether performed by a contractor, service company, or consumer. This is BOCCHI's exclusive written warranty.

#### GENERAL CARE AND CLEANING TIPS

For best results, keep the following in mind when caring for your product: Always test your cleaning solution on an inconspicuous area before applying it to the entire surface. Wipe surfaces clean and rinse completely with water immediately after applying cleanser. Rinse and dry any over-spray that lands on nearby surfaces. DO NOT allow cleansers to soak on surfaces. Use a soft, dampened sponge or cloth. NEVER use an abrasive material such as a harsh brush or scouring pad to clean any BOCCHI surface. Success with cleaners and procedures is dependent upon such factors as the hardness and temperature of the water, exact measurements of ingredients, changes in cleaning formulas and the condition of the product being cleaned. Since there are variations within these factors, BOCCHI cannot guarantee the effectiveness of the formulas mentioned.

Care & Cleaning Tips for Fireclay and Vitreous China: Rinse thoroughly and use a soft cloth to wipe the product dry after each use. Soft abrasive cleaners may be used when necessary to clean BOCCHI fireclay and vitreous china fixtures. Strong abrasive cleaners should NEVER be used and may scratch or dull the surface. The appearance of surface marks and build-up of rust or other stains, minerals, etc. on the surface may be easily removed using recommended cleansers such as Bar Keepers Friend.

Care & Cleaning Tips for Granite: Rinse thoroughly and use a soft cloth to wipe the product dry after each use. Soft abrasive cleaners may be used when necessary to clean, strong abrasive cleaners should NEVER be used.

To prevent limescale build-up leave a solution of warm water and white vinegar or a specific descaling/anti-

limescale product for use with granite sinks, on the sink bottom for a few hours (or as directed)--then rub vigorously with a non-abrasive sponge until clean and rinse and dry sink.

Care & Cleaning Tips for Faucets, Soap Dispensers, Chrome and Other Metal Surfaces: DO NOT use cleansers containing ammonia, bleach or acid. Rinse thoroughly and use a soft cloth to wipe the product dry after each use. The ideal cleaning technique is to always blot dry any water from metal surfaces. Allowing water to evaporate on metal will form water deposits. It is important to use a dabbing action to dry metal, NOT an abrasive or rubbing action. Cleaning with a damp sponge or cloth and buff drying should keep your product looking beautiful.

Care & Cleaning Tips for Sink Accessories: Non-wood accessories may be cleaned using standard dish soap, or be washed in a dishwasher. It is important to thoroughly dry after each wash to maintain the

best finish to each surface. Wood accessories should be thoroughly washed and dried after each use and never stored wet to prevent warping. Occasional application of a thin coating of food-grade oil to the wood surfaces will prevent them from drying out. Be sure to wipe off any excess oil after application.

Care & Cleaning Tips for Bathroom Furniture: To maintain your bathroom furniture, use a soft, damp cloth for gentle cleaning. After cleaning the wood surfaces, ensure thorough drying. Opt for mild cleaning materials or soapy water, while avoiding abrasive and acidic cleaners: test on an unexposed area before using. Be careful to prevent contact with extreme heats from styling tools etc. Avoid exposure to extreme temperatures and intense sunlight to prevent damage. Avoid moisture buildup to prolong the furniture's lifespan.

See more cleaning & care tips on-line WWW.BOCCHIUSA.COM



# ш NDEX: BY COD

#### KITCHEN PRODUCTS NUMERICAL BY CODE

1136	-XXX-0	120		(Classic	o)	page	17
1137	-XXX-0	120		(Classic	o)	page	17
1138	-XXX-0	120		(Classic	o)	page	17
1139	-XXX-0	120		(Classic	o)	page	16
1220	0XX	(Lı	uxur	y Drain C	Cover)	page	65
			-	, ntempo St		, ,	e 21
	-XXX-0						19
1348	-XXX-0	120	. (Co	ntempo St			e 20
1350	-XXX-0	120		(Contem)	ро)	. page	18
1352	-XXX-0	120		(Contem)	po)	. page	19
1353	-XXX-0	120		(Vigneto	)	page	26
1354	-XXX-0	120		(Contem)	ро)	. page	19
1356	-XXX-0	120		(Contem)			19
1358	-XXX-0	120		(Sotto)		page	35
1359	-XXX-0	120		(Sotto)		page	34
1360	-XXX-0	120		(Sotto)		page	33
1361	-XXX-0	120		(Sotto)		page	35
1362	-XXX-0	120		(Sotto)		page	32
1481	-XXX-0	120		(Aderci		page	15
1500	-XXX-0	127		(Nuova)		page	22
1501	-XXX-0	127		(Nuova)		page	23
1504	-XXX-0	120.	(Co	ntempo S	tep-R		e 21
				ntempo S			
				(Nuova I			
1600	-XXX-0	120	(Д	rona Ste	p-Rim	) page	45
	-XXX-0			(Campin			48
1604	-XXX-0	126		(Campin	o)		49
1606	-XXX-0	126		(Campin	o)		49
1608	-XXX-0	126		(Campin			49
1616	-XXX-0	126		(Baveno			, 53
1618	-XXX-0	126		[Baveno	Lux)	page	54
				(Sotto)			
				ntempo S			
	-XXX-0					age 38	
1634	-XXX-0	126				page	
1635	-XXX-0	120		(Levanzo			
				Sotto Step			
				Sotto Step			
				(Bevond			39
				Maggiore			
2020				(Livenza			
				Belsena			60
				(Pagano			

```
2025 0001 XX ... (Lugano 2.0) ... page 61
2026 0001 XX ... (Tronto 2.0) ... page 61
2027 0001 XX ... (Baveno Pro) ... page 62
2028 0001 XX ... (Baveno Duo) ... page 62
2029 0001 XX ... (Baveno Move) ... page 63
2030 0001 XX ... (Baveno Move+) ... page 63
2180 0003 XX ... (Deck Plate) ... page 64
2180
     0004 XX ... (Deck Plate) ... page 64
2300 20XX ... (Sink Grid 2.0) ... page 76-77
      0003
2310
                 (Colander)
                                 page
      0004
2310
                 (Colander)
                                        69
                                 page
      0005
2310
             ... (Colander)
                                 page
                                        69
2310
      0006
                 (Colander)
                                        69
                                 page
2310
      0007
                 (Colander)
                                 page
                                        69
      8000
2310
                 (Colander) ...
                                 page
2320
     0001 ... (Cutting Board) ... page 70
2320
     0003 ... (Cutting Board) ... page
                                        70
2320
     0004 ... (Cutting Board) ... page
2320
     0005 ... (Cutting Board) ... page
     0006 ... (Cutting Board) ... page
2320
     0007 ... (Cutting Board) ... page
2320
     0008 ... (Prep Board) ...
                                        70
2320
     0009 ... (Prep Board)
                                  page
                                        70
2320
     0010
           ... (Prep Board)
                                  page
                                        70
2320
     0011
               (Prep
                      Board)
                                        70
                                  page
2320
     0012
               (Prep
                      Board)
                                        70
                                  page
2320
     0013 ...
               (Prep
                      Board)
                                        70
                                  page
2320
     0014 ... (Prep Board) ...
                                        71
                                  page
2320
     0015 ... (Prep Board) ...
                                  page
                                        71
     0016 ... (Cutting Board) ... page
2320
     0019 ... (Cutting Board) ... page 71
2330
     0001 XX ... (Strainer) ... page
2340 0005 XX ... (Soap Dispenser) ... page 64
2340 0006 XX ... (Soap Dispenser) ... page 64
2340 0007 XX ... (Soap Dispenser) ... page 65
2350 0001 ... (Roller Mat) ... page 71
```

# (: BY CODE

#### KITCHEN PRODUCTS NUMERICAL BY CODE

2350	0003		(Roller	Mat)		page	71	2370	0001	(Access.	Bundle)	page	72
2350	0004		(Roller	Mat)		page	71	2370	0002	(Access.	Bundle)	page	72
2350	0005		(Roller	Mat)		page	71	2370	0003	(Access.	Bundle)	page	72
2360	XXXX .	(7	ouch-Up	Glaz	e)	. page	65	2370	0004	(Access.	Bundle)	page	72

#### **BATHROOM PRODUCTS NUMERICAL BY CODE**

1002-XXX-0320		(Taormina)		page	114
1003-XXX-0038		(Taormina)		page	114
<b>1006-</b> XXX-0125		(Scala)		page	104
1007-XXX-012X		(Taormina)		page	114
1008-XXX-012X		(Taormina)		oage	114
<b>1074</b> -XXX-0126		(Firenze)		page	86
<b>1075</b> -XXX-0125		(Etna)		page	81
<b>1076</b> -XXX-0126		(Scala Arch	n)	page	105
1077-XXX-012X		(Scala Arch	n)	page	105
1078-XXX-012X		(Scala Arch	n)	page	106
1079-XXX-012X		(Scala Arch	n)	page	106
1105-XXX-012X		(Ravenna)		page	100
1111-XXX-0132		(Ravenna)		page	101
1113-XXX-012X		(Ravenna)		page	100
<b>1114</b> -XXX-0125		(Etna)		page	81
<b>1115</b> -XXX-0125		(Etna)		page	81
<b>1120</b> -XXX-0125		(Venezia)		page	116
1122-XXX-0126		(Parma)		page	98
1123-XXX-012X		(Parma)		page	98
1124-XXX-012X		(Parma)		page	98
1161-XXX-012X		(Ravenna)		page	100
<b>1162</b> -XXX-0125		(Etna)		page	82
1168-XXX-0127		(Lavita)		page	88
1169-XXX-0320		(Lavita)		page	88
1219-XXX (Pop	o-Up	Drain Cove	r) p	age 108	3,116
1304-XXX-0129		(Firenze)		page	86
1376-XXX-012X		(Milano)		page	90
1377-XXX-012X		(Milano)		page	90
1378-XXX-012X		(Milano)		page	90
<b>1384</b> -XXX-0125		(Parma)		page	99
<b>1392</b> -XXX-0126		(Milano)		page	94
1393-XXX-0132		(Milano)		page	92
1394-XXX-012X		(Milano)		page	92
1416-XXX-0129		(Vettore)		page	118

1418-XXX-0126	 (Milano)	 page	96
1419-XXX-0126	 (Milano)	 page	96
1470-XXX-0126	 (Sottile)	 page	108
1471-XXX-0125	 (Sottile)	 page	108
<b>1476</b> -XXX-0125	 (Sottile)	 page	110
<b>1477</b> -XXX-0125	 (Sottile)	 page	110
<b>1478</b> -XXX-0125	 (Sottile)	 page	110
<b>1479</b> -XXX-0126	 (Sottile)	 page	110
1489-XXX-0126	 (Fenice)	 page	84
1490-XXX-0126	 (Fenice)	 page	84
<b>1494</b> -XXX-0125	 (Sottile)	 page	112
<b>1521</b> -XXX-0125	 (Sottile)	 page	112
<b>1598</b> -XXX-0126	 (Sottile)	 page	112
<b>1599</b> -XXX-0126	 (Sottile)	 page	112
1600-XXX-0126	 (Sottile)	 page	113
1632-XXX-0129	 Milano)	 page	94

3930 0001 ... (Metal Console Legs) ...

pages 84, 88, 92, 98, 101 and 106

7006-XXXX-1077	(Scala Arch) page	106
7006-XXXX-1079	(Scala Arch) page	106
7008-XXXX-1490	(Fenice) page	84
7019-XXXX-1105	(Ravenna) page	102
7019-XXXX-1161	(Ravenna) page	102
7020-XXXX-1418	(Milano) page	96
7020-XXXX-1419	(Milano) page	96
7712-XXXX-1162	(Etna) page	82
A0330-XXX	(Vettore) page	118
A0332-XXX	(Firenze) page	86
A0337-XXX	(Milano) page	94

TBDO-101-XXXX ... (Shower Seat) ... page 123 TBXX-XXX-1210 ... (Grab Bar) ... page 122

#### PRODUCTS BY TYPE

BATHROOM CABINET/FURNITURE BASES	1376-XXX-012X (Milano) page 90
7006-XXXX-1077 (Scala Arch) page 106	1377-XXX-012X (Milano) page 90
7006-XXXX-1079 (Scala Arch) page 106	1378-XXX-012X (Milano) page 90
7008-XXXX-1490 (Fenice) page 84	1392-XXX-0126 (Milano) page 94
7019-XXXX-1105 (Ravenna) page 102	1393-XXX-0132 (Milano) page 92
7019-XXXX-1161 (Ravenna) page 102	1394-XXX-012X (Milano) page 92
7020-XXXX-1418 (Milano) page 96	1418-XXX-0126 (Milano) page 96
7020-XXXX-1419 (Milano) page 96	1419-XXX-0126 (Milano) page 96
7712-XXXX-1162 (Etna Bench) page 72	
, and a second s	BATHROOM TRAP COVERS
BATHROOM CONSOLE LEGS	1003-XXX-0038 (Taormina) page 114
1169-XXX-0320 (Lavita) page 88	in (lastrima) in page 111
3930 0001 (Metal Console Legs)	BATHROOM TOILETS and TOILET SEATS
pages 84, 88, 92, 98, 101 and 106	1304-XXX-0129 (Firenze) page 86
poget 5 t, 55, 12, 15, 15 to 1	1416-XXX-0129 (Vettore) page 118
BATHROOM GRAB BARS	1632-XXX-0129 (Milano) page 94
TBXX-XXX-1210 (Grab Bar) page 122	A0330-XXX (Vettore) page 118
DATURGOM DEDECTAL CINIC	A0332-XXX (Firenze) page 86
BATHROOM PEDESTAL SINKS	A0337-XXX (Milano) page 94
1007-XXX-012X (Taormina) page 114	Accor /// (ivitatio) page /4
1008-XXX-012X (Taormina) page 114	BATHROOM UNDERMOUNT SINKS
1075-XXX-0125 (Etna) page 81	1006-XXX-0125 (Scala) page 104
BATHROOM PEDESTAL BASES	1384-XXX-0125 (Scala) page 104
1002-XXX-0320 (Taormina) page 114	1304-7//X-0123 (Fairila) page //
, col voc colo in (identina, in page in i	BATHROOM VESSEL SINKS
BATHROOM SHOWER SEATS	1074-XXX-0126 (Firenze) page 86
TBDO-101-XXXX (Shower Seat) page 123	1114-XXX-0125 (Etna) page 81
1220 to the factor of the page 120	1120-XXX-0125 (Venezia) page 116
BATHROOM SINKS (Wall-Hung or Counter)	1162-XXX-0125 (Vertezid) page 82
1076-XXX-0126 (Scala Arch) page 105	1470-XXX-0126 (Sottile) page 108
1077-XXX-012X (Scala Arch) page 105	1471-XXX-0125 (Sottile) page 108
1078-XXX-012X (Scala Arch) page 106	1476-XXX-0125 (Sottile) page 110
1079-XXX-012X (Scala Arch) page 106	1477-XXX-0125 (Sottile) page 110
1105-XXX-012X (Ravenna) page 100	1478-XXX-0125 (Sottile) page 110
1111-XXX-0132 (Ravenna) page 101	1479-XXX-0126 (Sottile) page 110
1113-XXX-012X (Ravenna) page 100	1489-XXX-0126 (Fenice) page 84
1115-XXX-0125 (Etna) page 81	1490-XXX-0126 (Fenice) page 84
,	
,	
1161-XXX-012X (Ravenna) page 100	
1168-XXX-0127 (Lavita) page 88	1600-XXX-0126 (Sottile) page 113

# JDEX: BY TYPE

#### **PRODUCTS BY TYPE**

#### **KITCHEN APRON-FRONT SINKS**

1136-XXX-0120		(Classico)		page	17
1137-XXX-0120		(Classico)		page	17
1138-XXX-0120		(Classico)		page	17
1139-XXX-0120		(Classico)		page	16
1344-XXX-0120.	(Co	ntempo Step	-Rim	) page	e 21
1346-XXX-0120		(Contempo)		page	19
1348-XXX-0120.	(Co	ntempo Step	-Rim	) page	e 20
1350-XXX-0120		(Contempo)		page	18
1352-XXX-0120		(Contempo)		page	19
1353-XXX-0120		(Vigneto)		page	26
1354-XXX-0120		(Contempo)		page	19
1356-XXX-0120		(Contempo)		page	19
1481-XXX-0120		(Aderci)		page	15
1500-XXX-0127		(Nuova)		page	22
1501-XXX-0127		(Nuova)		page	23
1504-XXX-0120.	(Co	ntempo Step	-Rim	ı) pag	e 21
1505-XXX-0120.	(Co	ntempo Step	-Rim	ı) pag	e 21
1551-XXX-0120		(Nuova Pr	0)	pag	e 24
1600-XXX-0120		(Arona)		page	45
1628-XXX-0120.	(Co	ntempo Step	-Rim	) pag	e 21

#### **KITCHEN** COLANDERS

2310	0003	 (Colander)	 page	69
2310	0004	 (Colander)	 page	69
2310	0005	 (Colander)	 page	69
2310	0006	 (Colander)	 page	69
2310	0007	 (Colander)	 page	69
2310	0008	 (Colander)	 page	69

#### **KITCHEN** CUTTING BOARDS

2320	0001	 (Cutting	Board)	 page	70
2320	0003	 (Cutting	Board)	 page	70
2320	0004	 (Cutting	Board)	 page	70
2320	0005	 (Cutting	Board)	 page	70
2320	0006	 (Cutting	Board)	 page	70
2320	0007	 (Cutting	Board)	 page	70
2320	0016	 (Cutting	Board)	 page	71
2320	0019	 (Cutting	Board)	 page	71

#### KITCHEN DECK PLATES

2180	0003	XX	 (Deck	PlateJ	 page	64
2180	0004	XX	 (Deck	Plate)	 page	64

#### KITCHEN DROP-IN/UNDERMOUNT SINKS

1358-XXX-0120		(Sotto)		page	35
1359-XXX-0120		(Sotto)		page	34
1360-XXX-0120		(Sotto)		page	33
1361-XXX-0120		(Sotto)		page	35
<b>1362</b> -XXX-0120		(Sotto)		page	32
1500-XXX-0127		(Nuova)		page	23
1501-XXX-0127		(Nuova)		page	23
1551-XXX-0120	(	Nuova Pro	o)	. page	24
1602-XXX-0126		(Campino)		page	48
1604-XXX-0126		(Campino)		page	49
<b>1606</b> -XXX-0126		(Campino)		page	49
<b>1608</b> -XXX-0126		(Campino)		page	49
<b>1616-</b> XXX-0126		(Baveno)		page 52	2-53
<b>1618</b> -XXX-0126		(Baveno)		page	54
<b>1627</b> -XXX-0120		(Sotto)		page	33
1633-XXX-012X		(Baveno)		page 38	3-39
<b>1634</b> -XXX-0126		(Campino)		page	49
<b>1635</b> -XXX-0120		(Levanzo)		page	57
1693-XXX-0120	(S	otto Step-F	Rim)	page	30
1 <b>694</b> -XXX-0120	(S	otto Step-F	Rim)	page	31
1695-XXX-01XX		(Baveno)		page	39

#### **KITCHEN FAUCETS**

2019	0001	XX	 (Maggior	e 2.0)	 page	61
2020	0001	XX	 (Livenza	2.0)	 page	61
2023	0001	XX	 (Belsena	2.0)	 page	60
2024	0001	XX	 (Pagano	2.0)	 page	60
2025	0001	XX	 (Lugano	2.0)	 page	61
2026	0001	XX	 . (Tronto	2.0)	 page	61
2027	0001	XX	 (Baveno	Pro)	 page	62
2028	0001	XX	 (Baveno	Duo)	 page	62
2029	0001	XX	 (Baveno	Move)	 page	63
2030	0001	XX	 (Baveno	Move+)	 page	63

#### PRODUCTS BY TYPE

#### **KITCHEN PREP BOARDS (cont.)**

23	20	8000	 (Prep	Board	 page	70
23	20	0009	 (Prep	Board)	 page	70
23	20	0010	 (Prep	Board)	 page	70
23	20	0011	 (Prep	Board)	 page	70
23	20	0012	 (Prep	Board)	 page	70
23	20	0013	 (Prep	Board)	 page	70
23	20	0014	 (Prep	Board)	 page	71
23	20	0015	 (Prep	Board)	 page	71

#### **KITCHEN** RETRO-FIT APRON SINKS

1500-XXX-0127	 (Nuov	a)		page	22
<b>1501</b> -XXX-0127	 (Nuov	a)		page	23
1551-XXX-0120	 (Nuova	Pro	)	. page	24

#### **KITCHEN ROLLER MATS**

2350	0001	 (Roller	Mat)	 page	71
2350	0003	 (Roller	Mat)	 page	71
2350	0004	 (Roller	Mat)	 page	71
2350	0005	 (Roller	Mat)	 page	71

#### **KITCHEN SINK GRIDS**

2300 20XX ... (Sink Grid 2.0) ... page 76-77

#### **KITCHEN** SOAP DISPENSERS

2340	0005	XX	 (Soap	Dispenser)	 page	64
2340	0006	XX	 (Soap	Dispenser)	 page	64
2340	0007	XX	 (Soap	Dispenser)	 page	65

#### **KITCHEN STRAINERS & DRAIN COVERS**

1220 0XX ...(Luxury Drain Cover)... page 65 2330 0001 XX ... (Strainer) ... page 47

#### KITCHEN TOUCH-UP GLAZE

2360 XXXX ... (Touch-Up Glaze) ... page 65











#### follow us on instagram @bocchiusa

#### воссні

6590 Shiloh Rd East, Suite D Alpharetta, GA 30005

> t. 678-878-3771 t. 877-565-2221

info@bocchiusa.com www.bocchiusa.com

01.2024 v1